Example Annual Annual engineering design

The Problem

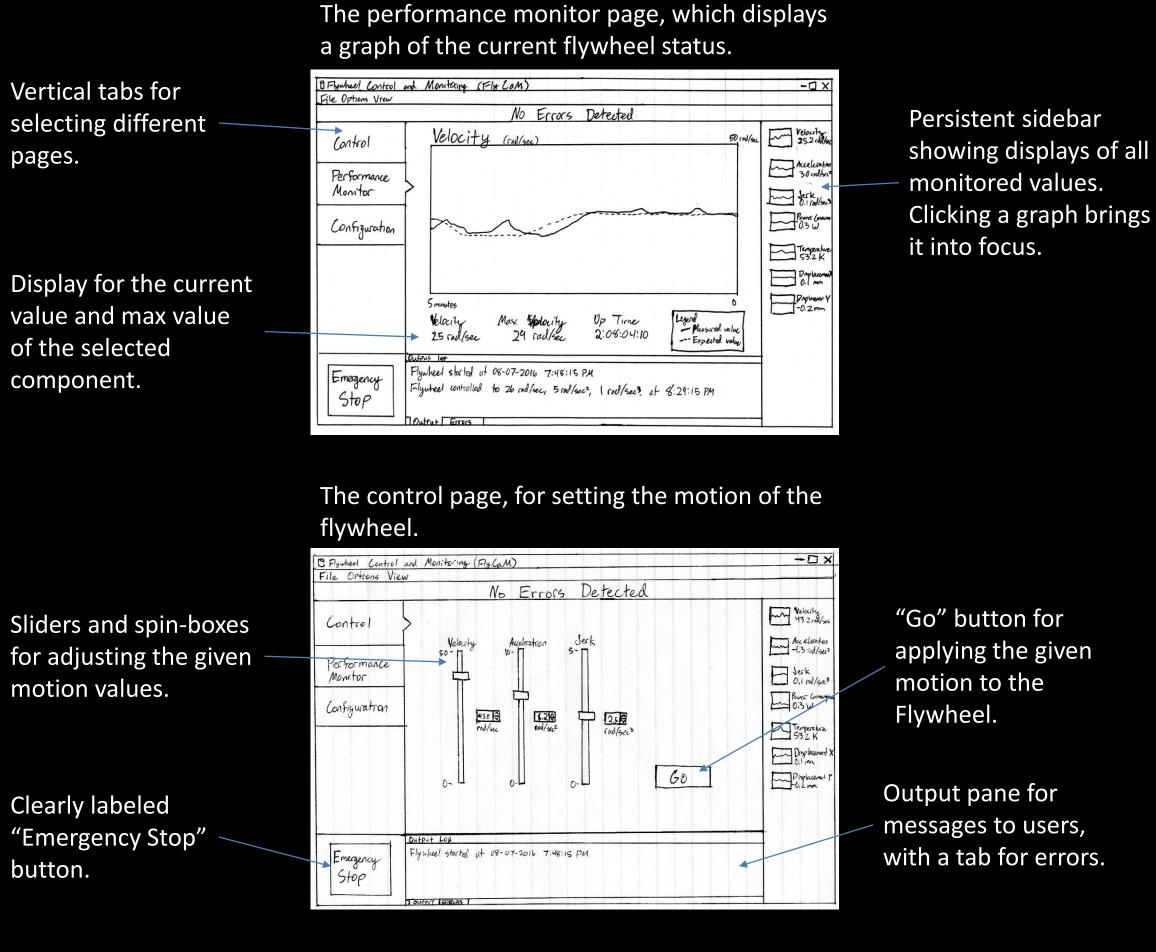
The Flywheel Energy Storage System currently in development would be useless without a user interface. To further research and development, the Flywheel needs a desktop Graphical User Interface (GUI) and a way to communicate with it.

Project Goal

The Flywheel Control and Monitoring Graphical User Interface (FlyCAM) shall allow for precise control and intuitive monitoring of the Flywheel Energy Storage System. Additionally, this project will entail the development of a protocol for communication between the GUI and a microcontroller on the Flywheel.


GUI Design

The following storyboards for the GUI demonstrate our design for fulfilling this project's functional requirements.






FLYCAM Flywheel Control and Monitoring



The inertial mass flywheel. This is the heart of the Flywheel Energy Storage System.

Communication Design



The TI Delfino microcontroller, which serves as the interface between the flywheel and the desktop GUI.

The Flywheel is controlled by a microcontroller, which interprets commands into actions that control the Flywheel. In order to control and monitor the Flywheel, our desktop program must communicate with this microcontroller. To do this, we used a universal asynchronous receiver/transmitter (UART) protocol.

F	Packets		Bytes		Bytes		Packets	
мси	┥	Rx Transmit Buffer	<	Serial Rx	<	Tx Transmit Buffer	د (GUI
		Tx Transmit Buffer		Serial Tx		Rx Transmit Buffer		
Packets			Bytes		Bytes		Packets	

Communication between devices is established using transmit buffers. These buffers store and validate the data transferred between devices. This is demonstrated in the diagram above.

The Flywheel Interface Guys Team

Senior Design Students:



Ben Bolton Jesse Jutson Thomas Hagen Eric Silk (EE) (CS) (CS) CompE)

Faculty Advisor:



Clients:



Dr. Michael Santora Dr. Herbert Hess

The Flywheel Interface Guys (FIGs) team completed the FlyCAM project during the Spring 2016 – Fall 2016 Senior Design cycle.

The Final Product


The following screenshots show the desktop interface, as developed. The interface was developed in C++ using the Qt framework. It runs on Windows and Linux.

FlyCAM - Flywhe Options Recording	el Control and Monitoring	C X BycAM - Flywheel Control and Monitoring Options Recording Interface	
Performance Monitor Control Configuration	Performance Monitor Performance Monitor I degend Upper X,Y Displacement L2059, 0.007 mn L49999, 25980 mn L7	Source rectange motions Source rectange motions Source rectange	Velociti Accel Luper 1 Luner
Emergency Stop	Output Log 21:58:27: Interface set to: Demo Device Output Errors	Image: Control of the second location Image: Control of the second location Image: Control of the second location Image: Control of the second location Image: Control of the second location Image: Control of the second location Image: Control of the second location Image: Control of the second location Image: Control of the second location Image: Control of the second location Image: Control of the second location Image: Control of the second location Image: Control of the second location Image: Control of the second location Image: Control of the second location Image: Control of the second location Image: Control of the second location Image: Control of the second location Image: Control of the second location Image: Control of the second location Image: Control of the second location Image: Control of the second location Image: Control of the second location Image: Control of the second location Image: Control of the second location Image: Control of the second location Image: Control of the second location Image: Control of the second location Image: Control of the second location Image: Control of the second location Image: Control of the second location Image: Control of the second location Image: Control	K/Y Dia X/Y Dia Rotatio
tryCAM - Hywne Options Recordin, Performance Monitor Control Configuration		Society Control Control Control Control Control Configuration Configuratio	Veloty Accel 21:59:20
Emergency Stop	Output Log 21:55:27: Interface set to: Demo Device Output Errors	weer X/P Diplacement Acceleration Max Acceleration Parity: No Parity Legend 0.0831375 rad/p ² 4.31602e+08 rad Set Cancel Engend 1 0.0831375 rad/p ² 4.31602e+08 rad Set Cancel Engend 1 1 1 Set Cancel Engend Engend 1 1 1 Set Cancel Engend Engend 1 1 1 Set Cancel Engend Engend Engend 1 1 1 Set Cancel Engend Engend </td <td>x/Y big</td>	x/Y big

With the FlyCAM program, users can view graphs of the flywheel's operations and control its motion. Additionally, users may configure maximum values, keyboard shortcuts, and the serial port. Other features include recording values to a CSV file, password-protected settings, and graph options.







Funded by: Space Grant consortium