



OLD DYNO NEW TRICKS (ODNT)

PRESENTED BY: BENJAMIN DERUWE JARED KELLERER IAN SULLIVAN

 \bullet

 \bullet



OVERVIEW

Problem definition, requirements, and metrics Data collection Combustion analysis Cooling system Recommended path Budget & funding










PROBLEM DEFINITION

OVERVIEW

- Manual data entry
- Inaccurate
- Time-intensive process
- Cooling system is insufficient
- No combustion analysis capabilities
- Lack of clear documentation







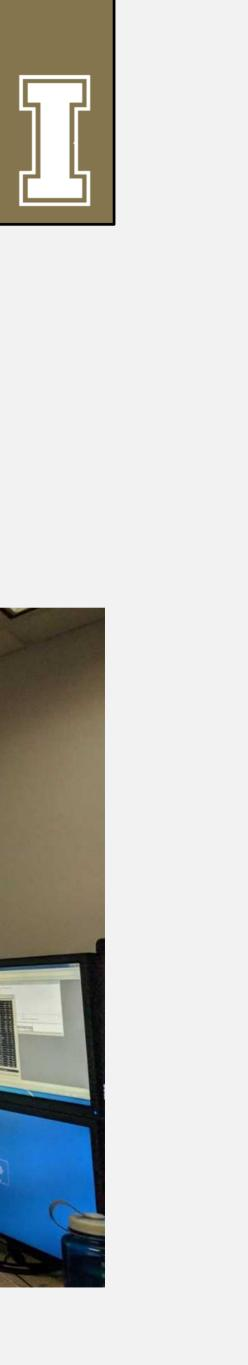


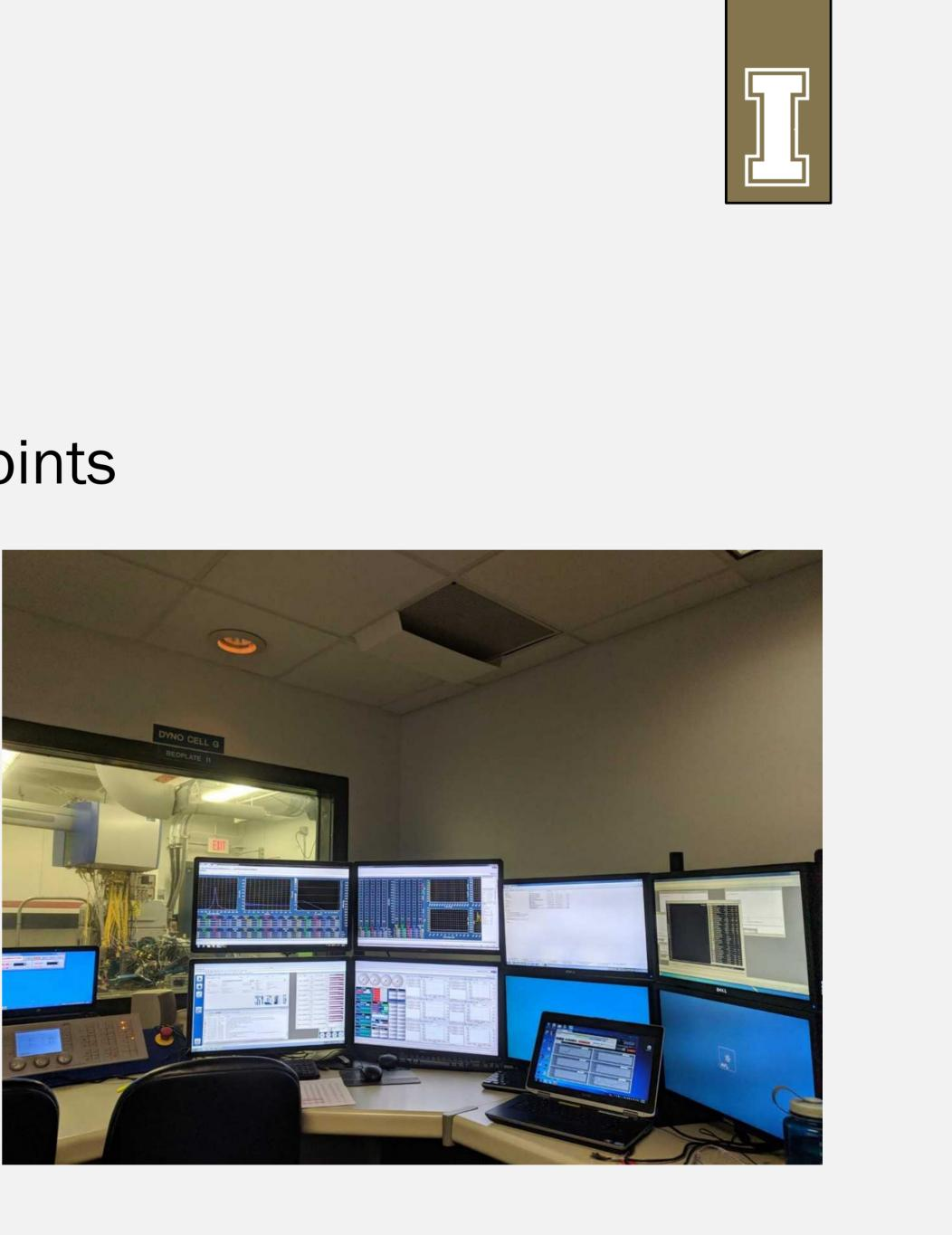
REQUIREMENTS

CLIENT/TEAMS NEEDS

- Instantaneously collect all current data points
- Add In-Cylinder Pressure to data set
- Improve data usability
- Improve cooling system
- Comprehensive documentation
- Improve fuel cart functionality
- Safety: E-Stop, status lights, etc









METRICS

Metric

Accept

Exhaust, Coolant, SuperFlow, Fuel flow, Lambda, Horiba sampling frequency

Run 100% throttle 100% load

Fuel Pressure

Fuel delivery rate

New user to self learn

Encoder position sampling

Encoder resolution

CAN/Inca signals





table	Ideal
1 Hz	10 Hz
5 min	10 min - ∞
_	44 psi
42 kg/hr	85 kg/hr
5 hrs	1 hr
100 kHz	200 kHz
360 ppr	720 ppr
me-stamped	Same data file





DATA COLLECTION

EXISTING HARDWARE

- Horiba MEXA-584L 5 gas analyzer
- Max Machinery 710 fuel measurement system
- Innovate wideband O2
- SuperFlow dynamometer, control, and data acquisition
- WinDyn 2.8 software







www.horiba.com



www.superflow.com





DATA COLLECTION OPTIONS

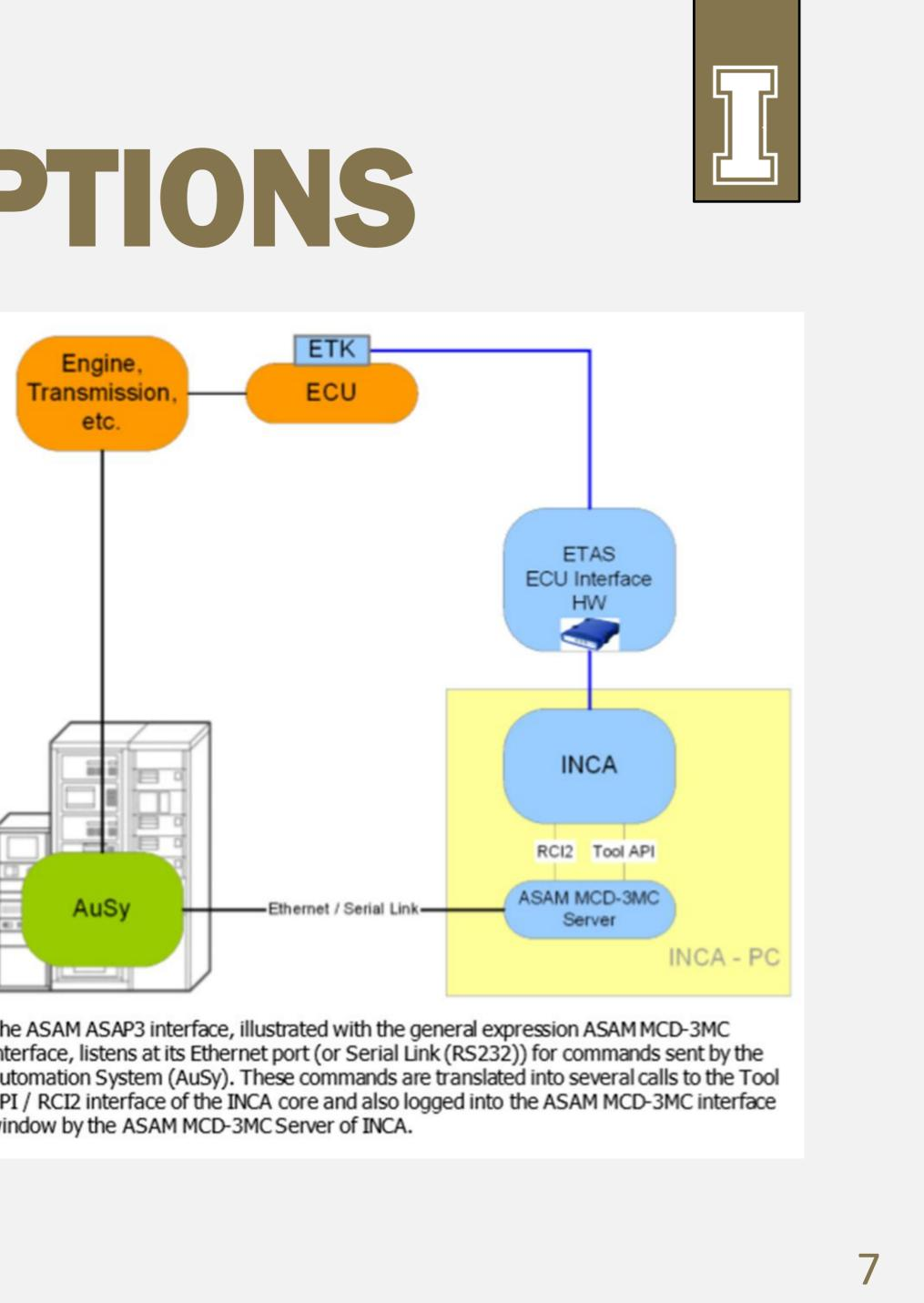
LABVIEW-BASED DATA COLLECTION

- SuperFlow API
 - Can export live data
 - Communication issues with old system
- Inca
 - LabVIEW VIs available for ASAP3 protocol
 - Challenges with TCP IP communication
- Project suitable for C.S. majors

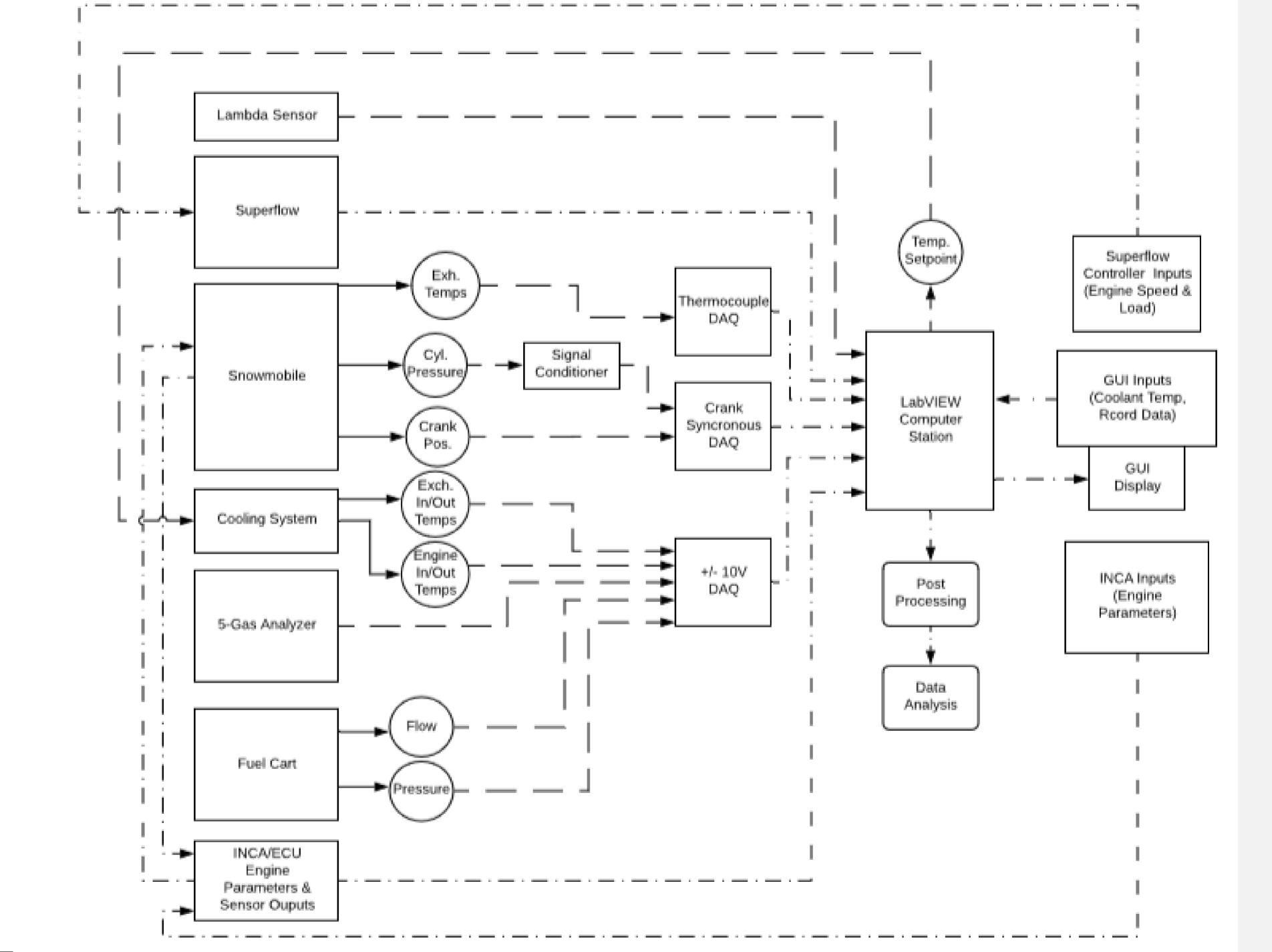


High cost for NI DAQs





The ASAM ASAP3 interface, illustrated with the general expression ASAM MCD-3MC Interface, listens at its Ethernet port (or Serial Link (RS232)) for commands sent by the Automation System (AuSy). These commands are translated into several calls to the Tool API / RCI2 interface of the INCA core and also logged into the ASAM MCD-3MC interface window by the ASAM MCD-3MC Server of INCA.











DATA COLLECTION OPTIONS **CURRENT SUPERFLOW SYSTEM AS DAQ**

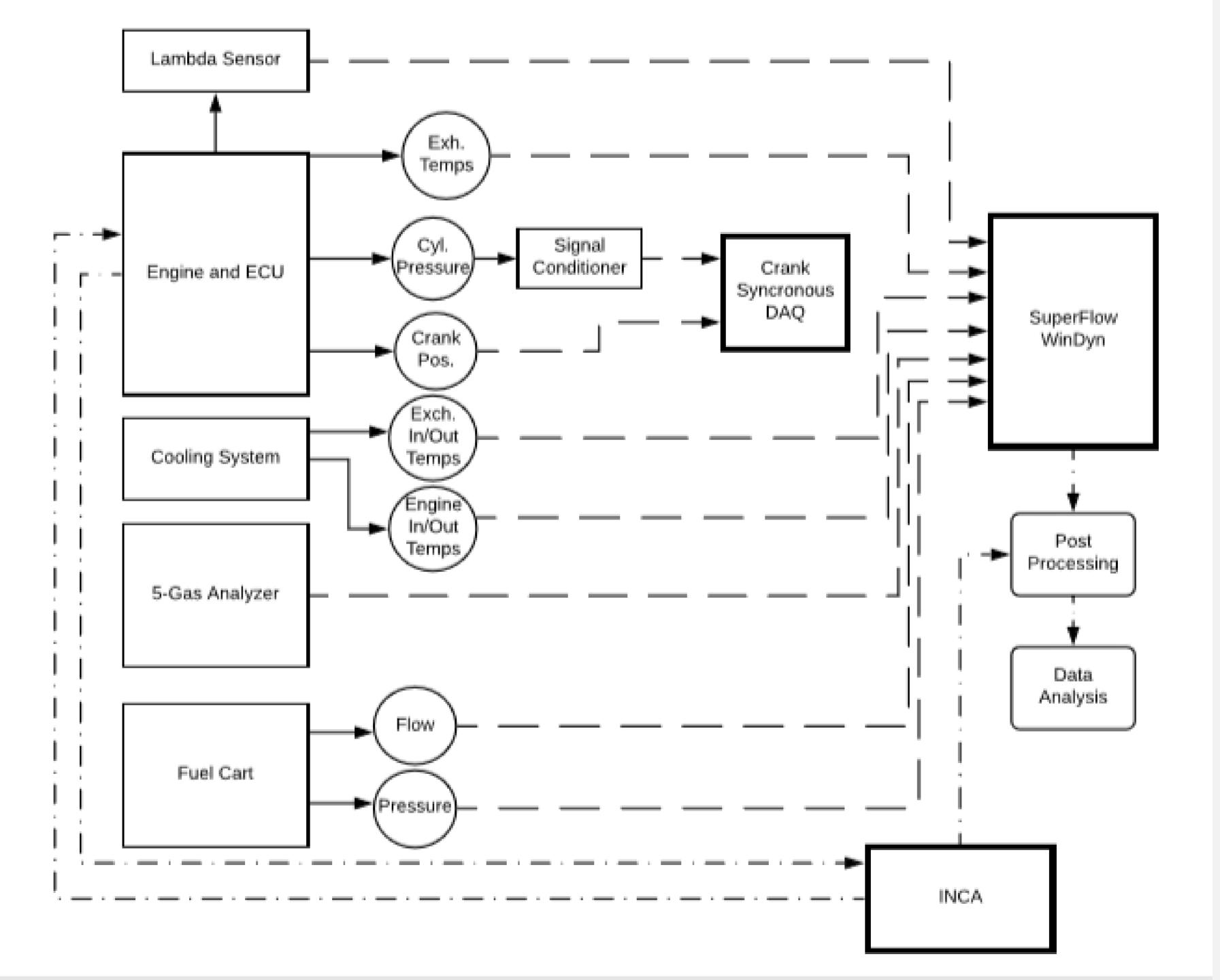
- Cost: ~\$0
- Use existing SuperFlow PC (c. 2008/Windows XP)
- No direct integration of ECU via CAN or Inca
 - Can still be recorded separately
 - Synchronization signal?
- Time for documentation, test automation, & data post processing

















DATA COLLECTION OPTIONS **UPDATE COMPUTER AND SOFTWARE**

- Cost: \$700-2770
- Windows 7 (32 bit) and WinDyn 3.2
- No longer DOS based
- Still using outdated netbeui protocol
- Windows 7 end of support: January 2020








DATA COLLECTION OPTIONS **UPDATE SUPERFLOW HARDWARE & SOFTWARE**

- Cost: \$15,125
- New electronics
- Windows 10 PC
- WinDyn 4.0
- CAN integration
- Includes on-site setup and training
- Long term value to University







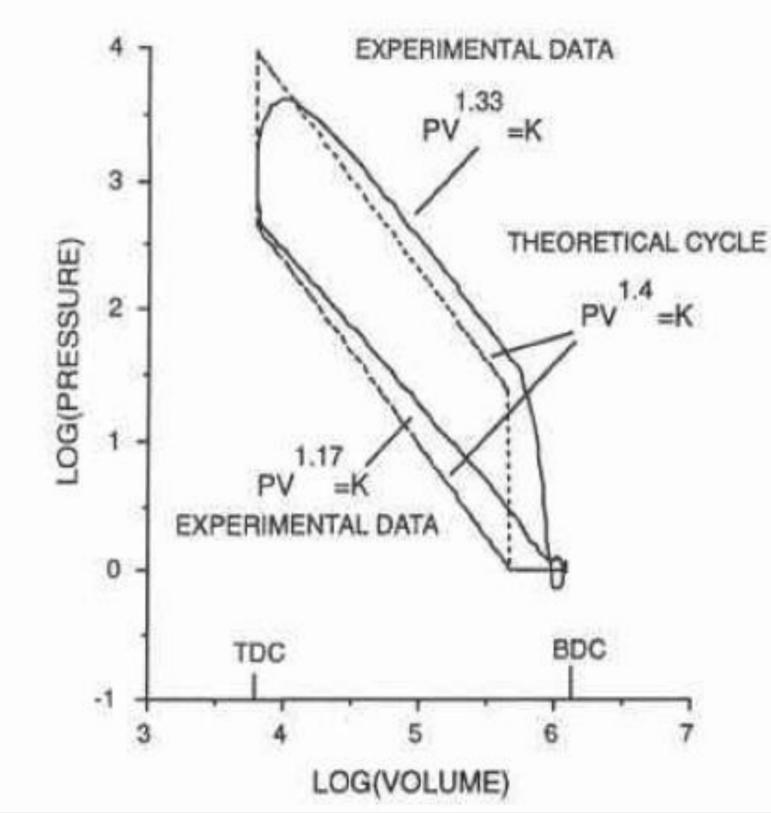


COMBUSTION ANALYSISBASIS


- Pressure-volume data
- Benefits
 - Aid in calibration
 - Knock detection
- Requirements
 - In-cylinder pressure measurement
 - Crankcase absolute pressure
 - Crankshaft position
 - High speed DAQ







Logarithmic pressure-volume plot (Blair)





COMBUSTION ANALYSIS HARDWARE

- Cylinder pressure transducer
 - Consumable
 - PCB high frequency model \$570
 - Instrumented spark plug \$300 + \$600
- Head modifications
- Crankcase pressure sensor
- Encoder







https://www.kistler.com/en/product/type-611xc/

https://www.ptb.de/emrp/2175.html



COMBUSTION ANALYSIS DATA COLLECTION

- meDAQ
 - No purchase necessary
 - Provides necessary functionality
 - Outdated proprietary software
 - Has failed in the past



https://news.thomasnet.com/fullstory/portable-daqsystem-provides-up-to-16-channels-572240





Updated hardware

- \$1,611.90 for N.I. DAQ & associated hardware (PCI-6143)
- LabVIEW based
- Adaptable to future work



www.ni.com



COOLING SYSTEM

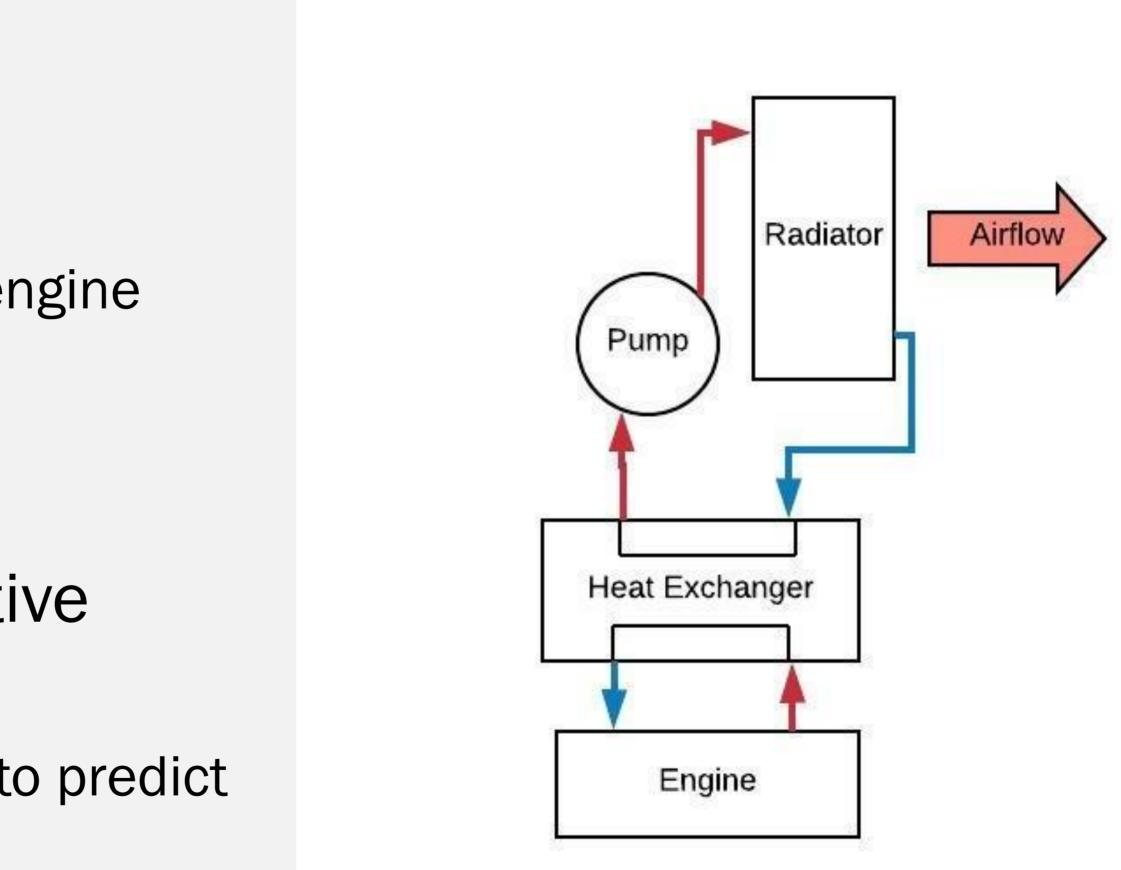
Current system

- Shell-in-tube heat exchanger cools engine
- Radiator & fan cool heat exchanger
- Inadequate cooling capacity
- Determine the most cost-effective improvements
 - Effectiveness-NTU model of system to predict performance



Radiator location, airflow





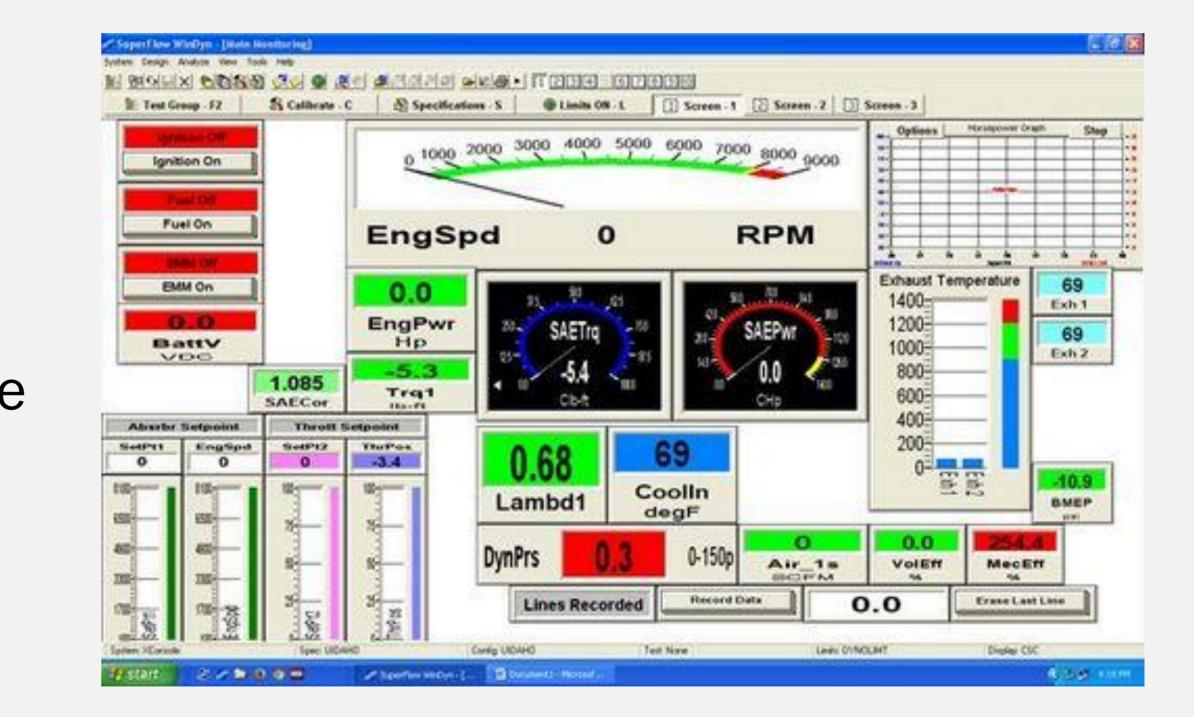


RECOMMENDED PATH

- Data Acquisition
 - Use current SuperFlow system
 - Full refresh of dyno if funds are available
- Combustion Analysis
 - Purchase encoder & associated hardware
 - Use meDAQ
 - Transition to NI if funds are available
- Cooling System
 - Collect data for math model
 - Design once we have model results









BUDGET

HARDWARE THAT MUST BE PURCHASED

- \$1500 from CSC budget (other tentative sources)
- \$40 spent (fuel cart components)
- Required Costs:
 - \$250 cooling system hardware
 - \$50-300 encoder
 - ~\$100 for C.A.P. sensor (x2?)
 - \$100 transducer cooling jacket
 - \$200 misc.
 - Future recurring costs: ~\$600 when pressure transducers fail







ADDITIONAL FUNDING **NON-CRITICAL NICE-TO-HAVE PURCHASES** Outreach to CSC and FSAE/FHSAE alumni U&I Give campaign Industry sponsors











PROJECT SCHEDULE **MILESTONES**

- Collecting data in SuperFlow: December 14th
- Cooling system updates implemented: December 14th
- Automated ramped modal cycle testing: February 1st
- Generating P-V plots: February 15th
- Snapshot: March 5th (Will be in Michigan)
- Data post processing: March 27th
- System documentation: April 19th



EXPO: April 26th





QUESTIONS?





