
# Field Flashing a Synchronous Generator Using Batteries





#### Team "Flash" Members

- Will Parker
  - AVR expert
  - Hardware System
  - Client Contact
- Khalid Alotaibi
  - Hardware System
  - Portfolio
- Bruno Loza
  - RTDS
  - Wiki Page
  - Budget



- Dr. Feng Li
  - Lead Instructor
- Dr. Brian Johnson
  - Technical Advisor
- Nikhil Pai
  - Primary Client Contact

#### **Problem Statement**

 Design a black start field exciter system for the 15-kVA synchronous generator in the Buchanan Engineering Lab (BEL) to be used for research on black start conditions

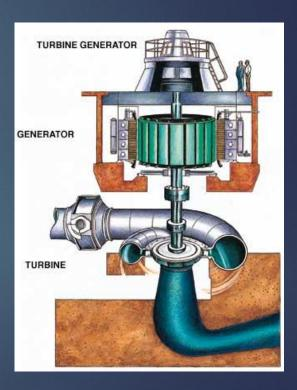




#### Black-Start

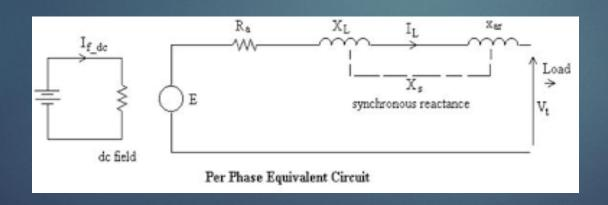
- Definition
  - The process of restoring a power station to operation without relying on the external electric power transmission network.
- Primary applications
  - Hydropower
  - Diesel generators

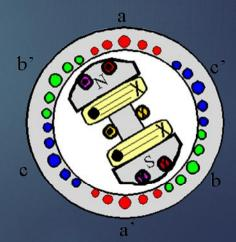




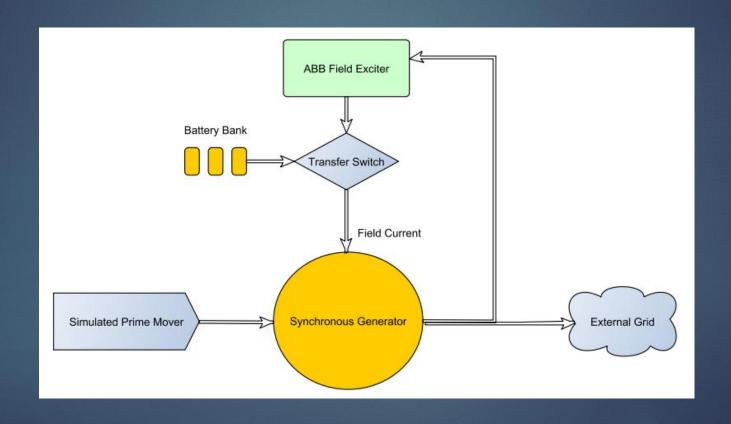
## Exciting a Synchronous Generator for a Black Start

- 1. The rotor is spun by an easily started mechanical prime mover like a hydro turbine or diesel engine.
- 2. DC current is applied to the rotor windings producing a rotating magnetic field.
- 3. A 3-phase AC voltage is induced on the stator windings.



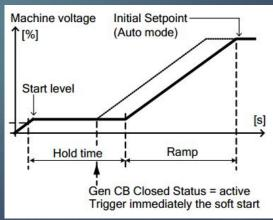


### **Project Goal**

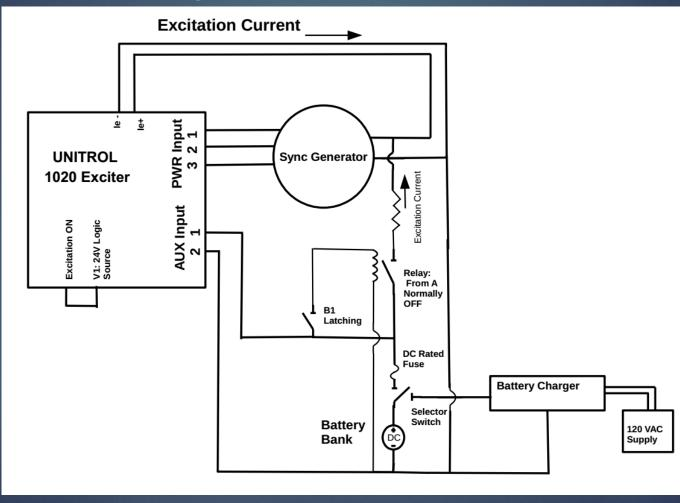


#### Starting Requirements

- Correct frequency
  - Generator cannot be excited until rotor is spinning at rated frequency
  - Attempting to excite machine with a stationary rotor would saturate the machine core
- Soft Start
  - Needed to reduce the magnitude of the inrush currents to the synchronous generator field windings
    - Power electronic control
    - Added series resistance



#### **Black Start System Schematic**



#### **System Process:**

- 1- Selector switch => System On

  Connects battery to AUX power supply on AVR control system
- 2-Prime mover spins rotor to initiate a black start
- 3- Press flash field button

  Turns on relay connecting batteries to field windings of the generator
- 4- AVR ramps up field current using machine output power
- 5- Release flash field button

  Disconnects Batteries from generator field windings
- 6- AVR controls excitation in steady state operation

## Final System Hardware





### Final System Hardware





## System Test Video

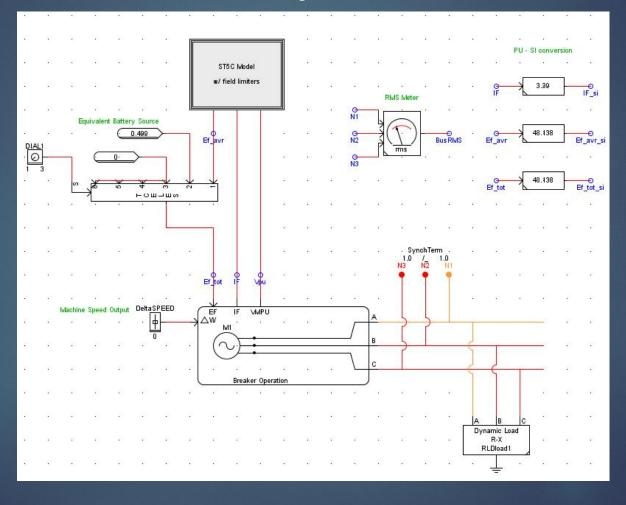
### AVR Recorded Experimental Data



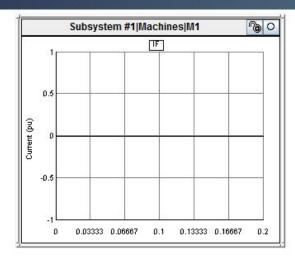
#### RTDS (Real Time Digital Simulation)


- RTDS is used for hardware-in-the-loop simulation of power systems and controls
- RTDS System Components
  - Synchronous Machine Model
  - AVR Model from ABB
  - Variable Load
  - Black-start Transfer Switch

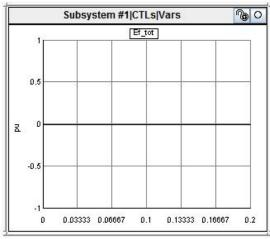
#### RTDS – Battery bank and AVR



#### No Excitation to System



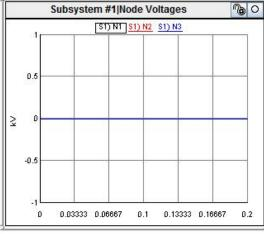




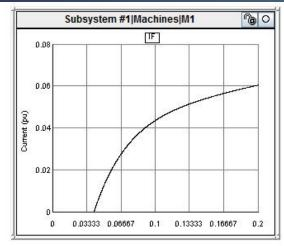
#### **Excitation Switch**




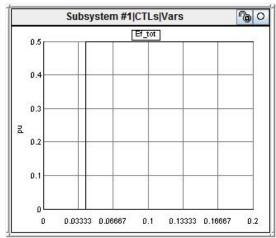




#### Excitation from Battery




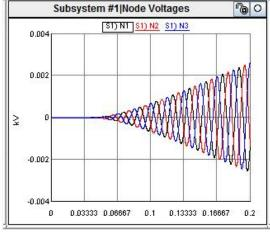




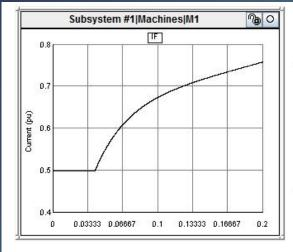
#### **Excitation Switch**




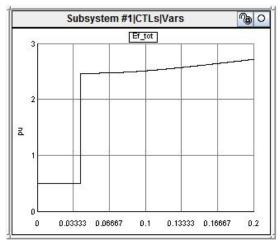




#### Switch from Battery to AVR excitation



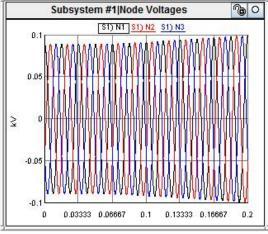




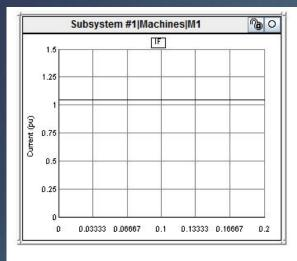
#### **Excitation Switch**




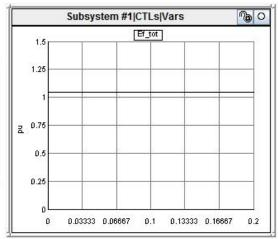




#### Steady State Operation



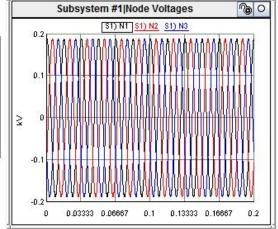




#### **Excitation Switch**







#### Thank you

- Dr. Herbert Hess
- Andy Miles
- Mike West
- Greg Klemesrud
- John Jacksha

## Questions?