# Ι

#### University of Idaho

College of Engineering



# BUTTON CYCLER ENHANCEMENTS FOR ADVANCED INPUT SYSTEMS

#### TEAM P.R.E.S.S.

ANDREW OVERBY

CODY KASPER

**CHRIS CROZIER** 

## **VALUE PROPOSITION**

Exhaustive testing of human machine interfaces (HMI) associated with high technology equipment is needed to assure that the HMI remain fully functional throughout the anticipated usage life.

The goal of our project is to design a next-generation keyboard testing equipment/software package that can be easily configured to a broad range of keyboard geometries.

The test will reduce human labor required for data acquisition/visualization and provide information about changes in switch health throughout the entire testing procedure.

## **PROBLEM STATEMENT**

Develop enhancements to a button cycler for use in qualification testing of electro-mechanical switches designed into Advanced Input Systems' products.

#### **CURRENT SYSTEM CAPABILITES**

- Incremental counters detect and display # of switch closures after reset
- **I** System force can be somewhat controlled through input pressure.
- I Multiple pneumatic air cylinders (Bimbas) can test multiple keys on a device.

#### **CURRENT SYSTEM DRAWBACKS**

- I No way to monitor or adjust force applied by Bimbas.
- I No way to measure or quantify **switch health**.
- **I** Switch closure count doesn't indicate *when* an error has occurred.

### SYSTEM REQUIREMENTS

I Priority scale, structured as tiers (1-4)

- 1 LabVIEW program, debounce detection, and datalogging
  - Test 1 to 30 switches simultaneously at a rate from 1Hz to 5Hz,
  - Allow operator to assign cycle rate, and cycle count prior to test start.
  - Monitor switch health during cycling:
    - Open/Closed resistance waveform
    - Show present values of data logging during test.
    - Switch bounce that lasts >10ms
  - Allow operator to pause/resume/restart tests and save test setups.
  - Format Excel report at test end.

### SYSTEM REQUIREMENTS

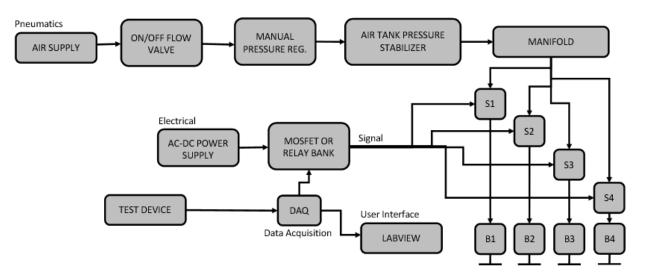
**I** Priority scale (1-4), structured as tiers (lowest number is highest priority)

- 2 Force input and detection
  - Allow operator to assign cycle force prior to test start.
  - Monitor maximum applied button force during cycling
- **3** Switch characterization
  - Characterize switch's F/D/R behavior at pre-programmed test intervals
  - Output hysteresis curve of results
- 4 Additional hardware redesign
  - Modernize hardware setup for button cycler system with new test apparatus

#### **SYSTEM HARDWARE**

#### **AIS Button Cycler Enhancements**

Priority 1 System Diagram



**Key:** Solenoid – S Bimba – B

#### **SYSTEM SOFTWARE - FUNCTIONALITY**

#### **I** Program structure (overview) – series of states

- Idle
  - User can graphically assign test parameters
  - Natural state of the program when nothing is happening
- Calibrating
  - Data on the system is obtained that is needed prior to the test
- Testing
  - Information on switch health is recorded and displayed to the user
- Logging
  - A brief system pause is allowed to log data to the device
- Paused
  - So the operator can make adjustments to hardware if needed during the test
- Complete
  - The test reached its specified number of cycles and is now finished

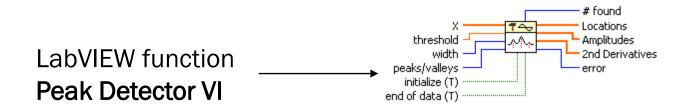
#### SYSTEM SOFTWARE – GUI

|  | AIS Button Cycler V0-06   | CLOSE VI         |
|--|---|------------------|
|  | Program State<br>Idle   | 000              |
|  | Setup Run   |                  |
|  | Test Statistics Current Test Cycle 0  |                  |
|  | Failure     Cylinder ID     Switch ID     Successful Closures     Closed Res.     Debounce Time (ms)     Debounce Failures       1     A     0     0.00     0     0 |                  |
| AIS Button Cycler V0-06  |   |                  |
| Program State  |   |                  |
| Setup Run Test Options   |   |                  |
| Test Duration (Cycles)   | START PAUSE STOP  | EXPORT TEST DATA |
| Cycle Rate (Hz) Cycle Period (ms)  |   |                  |
| Export File Path   |   |                  |
| Test Identification         Cylinder ID       Switch ID       Cylinder Channel (Output)       Switch Channel (Input)       Cylinder State       Closed Re         1       A       % Dev1/port0/line0       % Dev1/ai0       Retract       Image: Closed Re | es. Mean Open Res. Mean   |                  |
| START PAUSE STOP   | EXPORT TEST DATA  |                  |

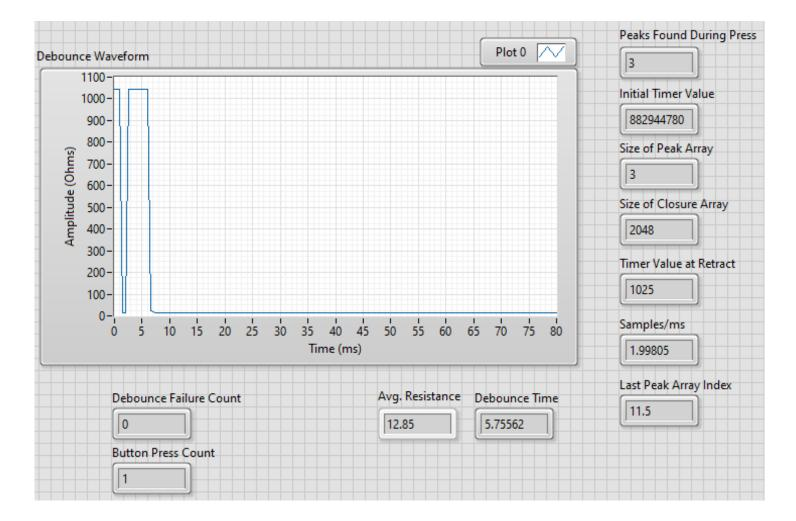
### **SYSTEM SOFTWARE – DEBOUNCE DETECTION**

Process flow of debounce detection

- Cylinder actuates
- Threshold resistance values determine when time will start/stop
- While switch is closed, data is obtained in an array
- Peaks in the waveform are detected
- Upon switch release, the array stops obtaining values, and results are examined
- Time value is extracted from the array where the last peak occurs



#### **TYPICAL SWITCH RESPONSE**



#### **BUDGET OVERVIEW**

Capstone Project Budget Template - Fall/Spring

Project: AIS

Last Updated 12/2/2019

|                              |        | Year   |        |                          |     |        |     |            | Item        |                   |
|------------------------------|--------|--------|--------|--------------------------|-----|--------|-----|------------|-------------|-------------------|
| Expense Items                | Sept   | Oct    | Nov    | Dec                      | Jan | Feb    | Mar | Apr        | Total       |                   |
| Equipment/Tools:             |        |        |        |                          |     |        |     |            |             |                   |
|                              |        |        |        | i                        |     |        |     |            | \$ -        |                   |
|                              |        |        |        | i i                      |     |        |     |            |             |                   |
| Travel:                      |        |        |        | 1                        |     |        |     |            |             |                   |
| Travel to Cour d'a Alene     | \$ 100 |        | \$ 100 | 1                        |     | \$ 100 |     | \$ 100     | \$ 400      |                   |
|                              |        |        |        | 1                        |     |        |     |            | \$ -        |                   |
|                              |        |        |        | 1                        |     |        |     |            |             |                   |
| Supplies / Parts / Services: |        |        |        | 1                        |     |        |     |            | 4           |                   |
| McMaster-Carr                |        | \$ 205 |        | 1                        |     |        |     |            | \$ 205      |                   |
| Moscow Building supply       |        | \$ 17  |        | 1                        |     |        |     |            | \$ 17       |                   |
| Amazon                       |        | \$ 70  |        | 1                        |     |        |     |            | \$ 70       |                   |
| McMaster-Carr                |        |        | \$ 170 | 1                        |     |        |     |            | \$ 170      |                   |
| Amazon                       |        |        | \$ 104 | 1                        |     |        |     |            | \$ 104      |                   |
|                              |        |        |        | 1                        |     |        |     |            | \$ -        |                   |
|                              |        |        |        | 1                        |     |        |     |            | \$ -        |                   |
|                              |        |        |        |                          |     |        |     |            | \$-         |                   |
|                              |        |        |        |                          |     |        |     |            | \$-         | Expense           |
|                              |        |        |        |                          |     |        |     |            | \$          | 965 Subtotal      |
| Shop Usage (est. Hrs):       |        |        |        |                          |     |        |     |            | Hours       |                   |
|                              |        | 15     |        | i i i                    |     |        |     |            | 15          |                   |
|                              |        |        |        | i                        |     |        |     |            | 0           |                   |
|                              |        |        |        | i                        |     |        |     |            | 0           |                   |
|                              |        |        |        | Ĩ.                       |     |        |     |            | 0           |                   |
|                              |        |        |        | 1                        |     |        |     |            | 0           |                   |
|                              |        |        |        | 1                        |     |        |     |            | 0           |                   |
|                              |        |        |        | Graduate Student Support |     |        |     |            | \$ 1,000 in | cluding fringe    |
|                              |        |        |        |                          |     |        |     | p Overhead |             | 00                |
|                              |        |        |        |                          |     |        |     | y Overhead |             | 6 of all expenses |
|                              |        |        |        |                          |     |        |     | Totals     | \$ 2,483 \$ |                   |
|                              |        |        |        |                          |     |        |     |            |             | Budget Excess     |

н.

### **PROGRESS SINCE SNAPSHOT 1**

- 1. Auxiliary air tank to stabilize pressure drops
- 2. 4-channel MOSFET switch to drive multiple solenoids
- 3. NI USB-6008 implementation for data acquisition
- 4. LabVIEW GUI & control
- 5. Switch press waveform generation
- 6. Debounce closure detection
- 7. Mean closure resistance
- 8. Testing actions: Start, Stop, Pause, Resume
- Multiple inputs to the user: Test Duration, Cycle Rate (Hz), Failure Criteria (%), Resistance Threshold (Ohms), Debounce Threshold (ms), Switch & Cylinder ID
- 10. Data filtration for testing failures & successes