

OBJECTIVE

Create a set of prototypes for a resilient mesh network of affordable devices that can detect infrasound. These devices must have a rigid construction capable of surviving long drops.

BACKGROUND

Wildfires emit infrasound, which is inaudible sound with a frequency from 0 to 20 Hz.

There is research precedent for detecting infrasonic acoustic waves generated by wildfire using electret condenser microphone sensors.

VALUE PROPOSITION

A robust network of affordable sensor devices has the potential to save lives and property by quickly identifying wildfires.

DEVELOPMENT BOARD

- ESP-32 Processor
- LORA-32 915 MHz Radio
- NEO-6M GPS
- AXP-192 Power Controller
- 18650 Battery Source
- UART, SPI, I2C Communication



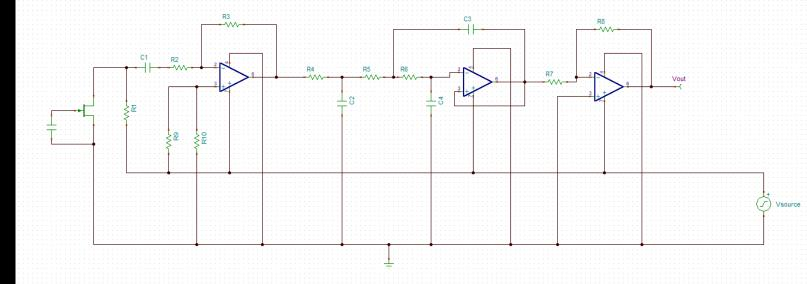
TEAM MEMBERS



MERIDIAN HAAS, CORY HOLT, DREW MALINOWSKI, CARLOS SANTOS

INFRASONIC WILDFIRE DETECTION TEAM FIREWATCH

ELECTRICAL DESIGN




Power supplied by Dev. Board

- Microphone Preamplifier
- **3**rd Order Chebyshev Low-Pass Filter
- **1** 741 Operational Amplifiers

ENCLOSURE DESIGN





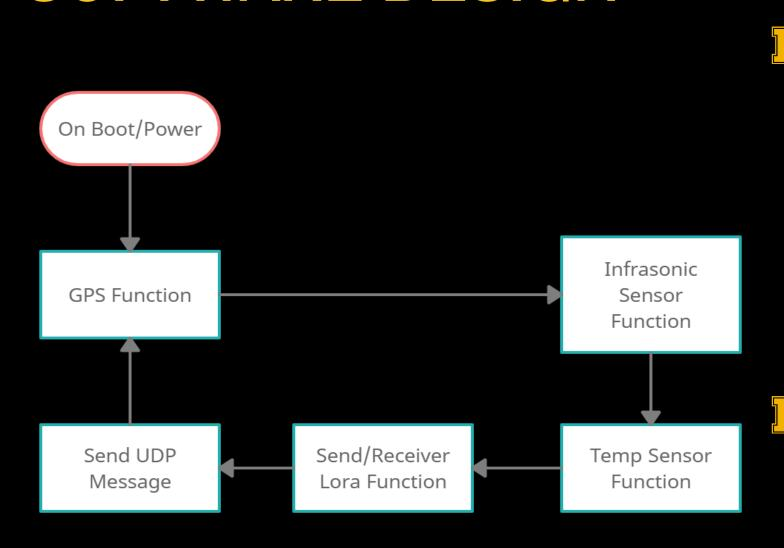


- Robust Enclosure made of 2in SCH 40 PVC
- End caps create a water-resistant seal
- Holes for antenna and microphone
- Press fit shock absorber

- Shock Absorber is 3D printed in flexible TPU filament
- Honeycomb design for stability and dampening



SOFTWARE DESIGN

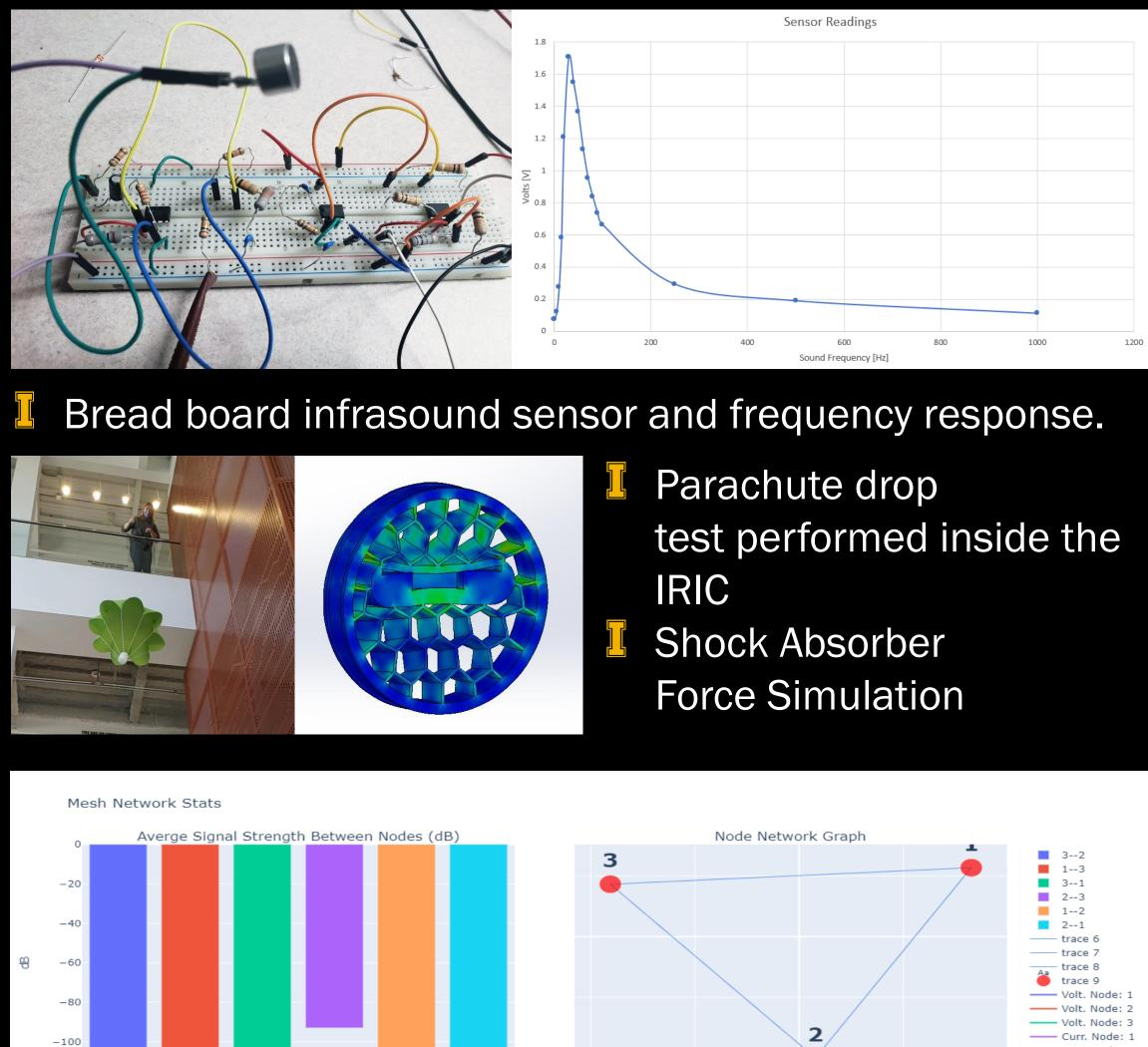


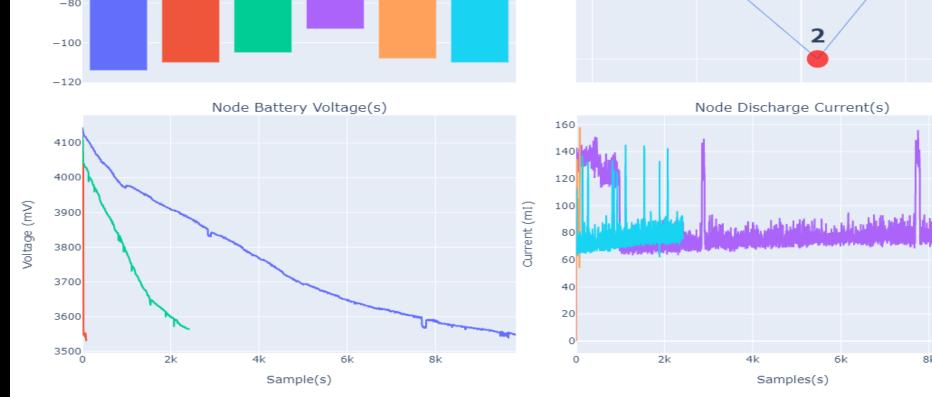
- A block diagram of the current software implementation for "smart nodes," as well as "dumb nodes" that don't send UDP messages.
- Currently structured to be a forever loop.











Mesh Visualization Tool (MVT)

CONCLUSIONS

We created a set of basic prototypes that relay messages between each other. The Mesh Visualization Tool (MVT) gives insight into how the network behaves. The enclosure design protects and holds all electronics. Additionally, we designed and validated a working infrasound sensor. However, this project is far from complete. Future teams can improve upon: Power Management, Node Networking, Digital Signal Processing, and the usage of a RTOS.

Special Thanks to:

Joe Stanley, Dr. Herb Hess, Dr. Feng Li





