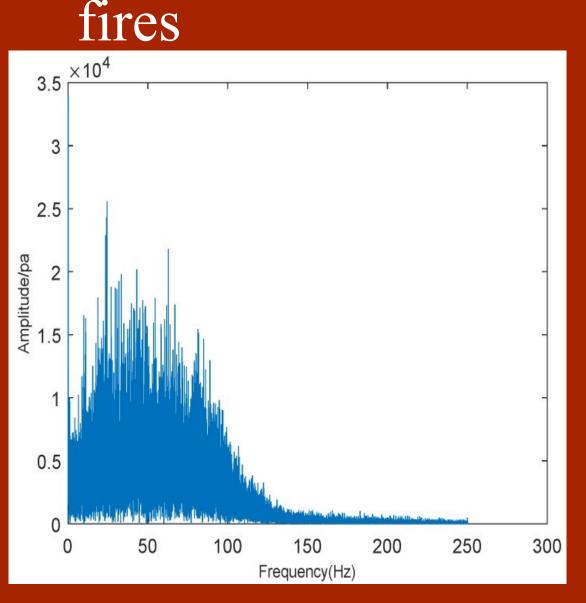
# INFRASONIC WILDFIRE DETECTION DEVICE Carlos Santos, Cory Holt, Andrew Malinowski, and Meridian Haas

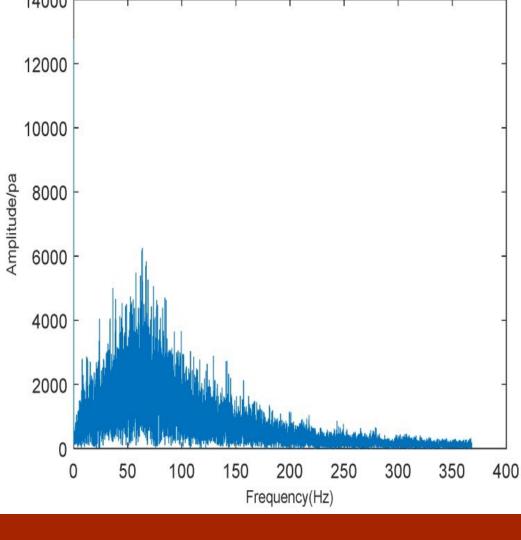
Objective:

Create a mesh network of infrasonic wildfire sensors.

# Background:

- Wildfire produces infrasound
- Plots of Infrasound response from different





Crown Fire: 0 - 350 Hz ➢ Surface Fire:
➢ 0 − 15 KHz

## Value Proposition:

- Currently, our best means of wildfire detection is by seeing and smelling smoke.
- The ability to provide a signal to firefighting services when the fire is still small could save countless homes and wilderness areas.

#### Key Requirements:

- > Cheap!
- Accurately detects sound waves in the 0-20 Hz range.
- Small and rigid construction.
- Capable of withstanding drops
- Creates a network of like devices for resilient data transmission

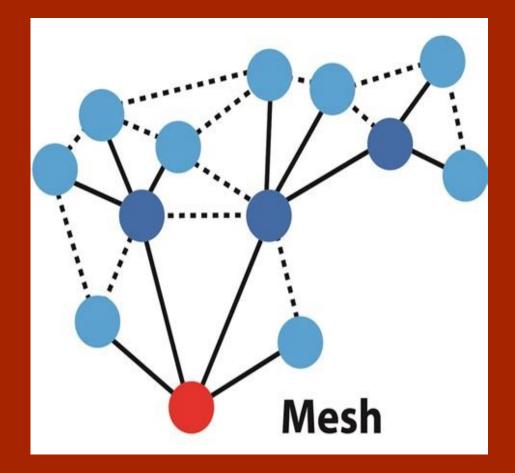
# Design so far...

### Enclosure Design



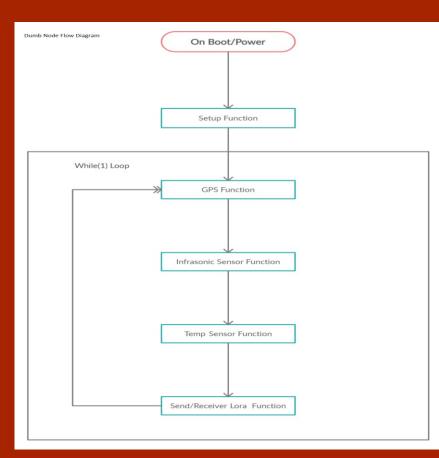
- Helicopter design to slow falling speeds
- Oval Shape to hold components

#### Network design



- Mesh Network
- Smart and Dumb Nodes
- Simple radio packets
  - Fire/No Fire

#### Dumb Node Flow

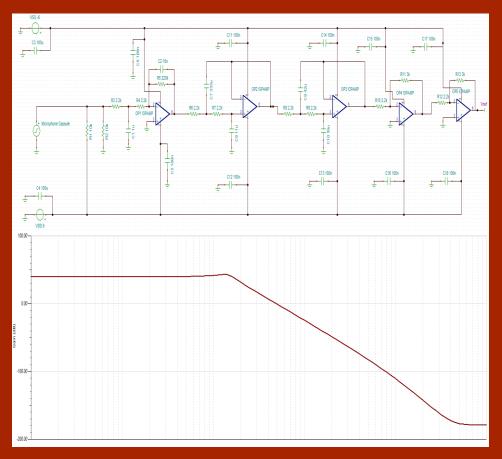


# Development board – TTGO T-Beam



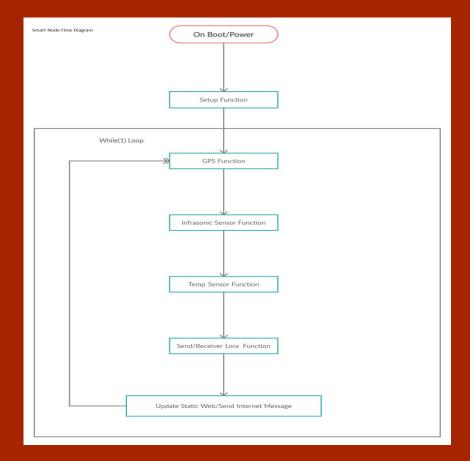
- ESP32 MCU
- LoRa Transceiver
- GPS Module
- WiFi/Bluetooth

# Amplifier and Filter



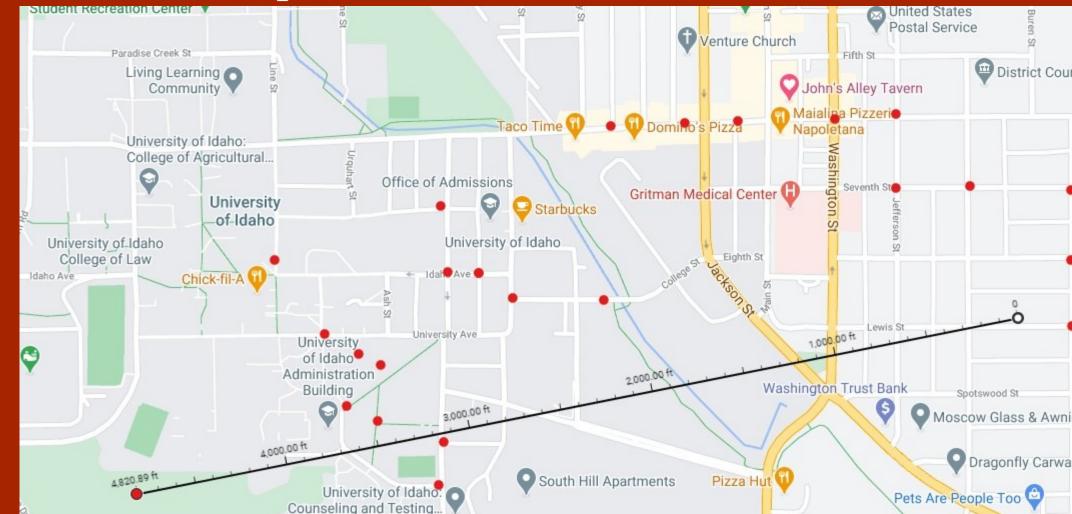
- Multi-stage Chebyshev Filter
- Adjustable-gain amplifier
- Isolate and boost signals from the 0-20 Hz band.

#### Smart Node Flow





# Validation:

- Simple LoRA Distance Test
- Roughly ~1 mile line of sight
- > 1 packet per second
- Red dots packets received



Force Simulation in SolidWorks
 Simulated a force of 5 N on the downward side of the enclosure.





nals

Plans for Future:
Microphone Testing with Breadboard Circuit
PCB Design and Printing
Enclosure Simulations
Drop Tests
3D Print on a Larger Scale
Testing and Code Validation

Battery Purchase and Testing

Acknowledgements: Joe Stanley Dr. Herb Hess Dr. Feng Li



