# FINGER 2.0 Thumb Exoskeleton Mechanical Design

Avery Frazier, Ryan Burr, Royal Elder

# the <u>Conceptual Development</u>

Joint connection redesigns:

- Face Mount Joint
  - High precision
  - Large contact area for stability
- Custom Snap-Ring and Clamp Shafts
  - Rigid attachment to clamping link
  - Compressive fit on bearings with use of spring washers

# Background

- FINGER 1.0 was designed to aid in the rehabilitation of the forefinger and middle finger of stroke victims
  - Guiding and aiding the fingers in movement and building strength
- FINGER 2.0 added a thumb module to the current design to help rebuild the connection between the fingers and the thumb

## <u>Objective</u>

- Adapt the current FINGER project to be changeable to a left-handed configuration
- Reduce friction and play in thumb module joints

# Value Proposition

- Augmented design of the FINGER robot
- Aid simple motions of the fingers and thumb
- Measures user input to aid

# Key Requirements

- Quick and efficient switching from left to right
- Comfortable fit and function when completed
- Minimal slop (play) in all of the link-bearing connections

## Current Designs

#### Fixed Link:

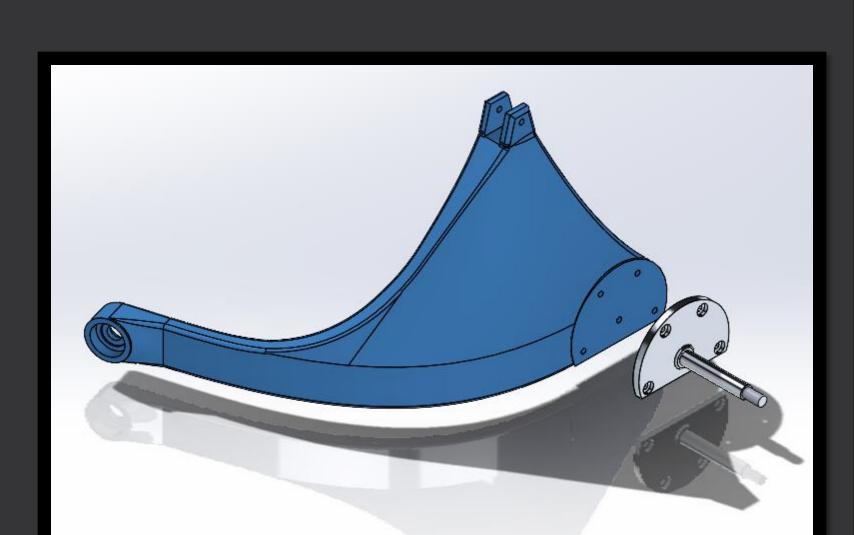
- Bearing placement same as previous
- Aluminum machined upper
- ONYX printed base

### Adjustable Thumb Piece:

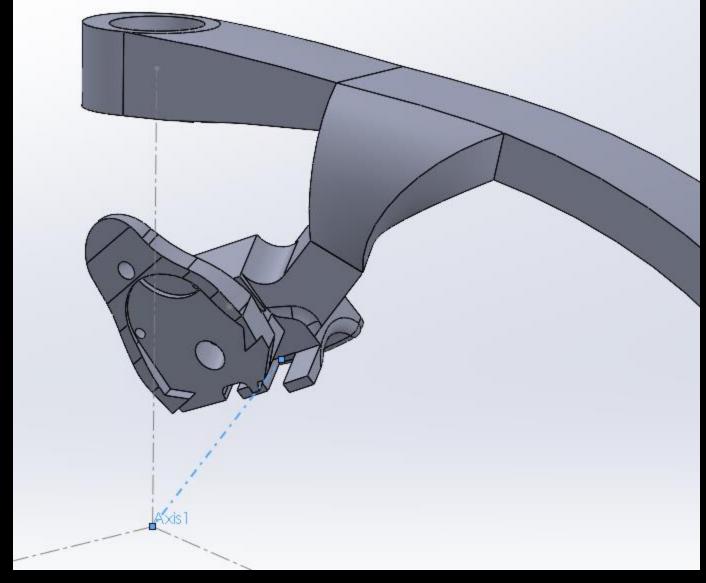
• Follows an axis from the sphere's center through the middle of the thumb

#### Actuator Mounts:

• Combining machined top with printed ONYX base




Link 12 and Face mount




Actuator Mount

Fixed Link

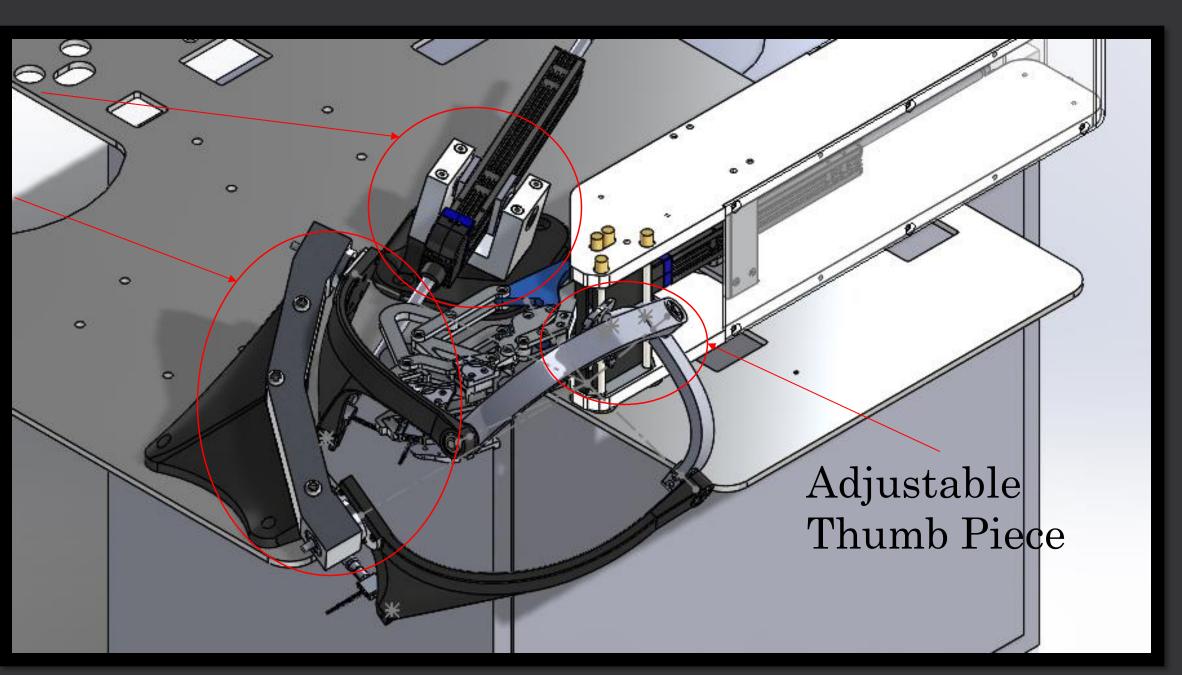
Adjustable Thumb Piece



New Fixed Link Design



Actuator Mounts



FINGER 2.0

## Validation

#### Fixed Link:

- Bolt hole alignment with new baseplate
- No deflection in machined part when in use
- Bearing axes line up with common vertex

## Thumb Size Adjustment:

- Matlab Model
  - Track Thumb piece for different sizes and follow them in Solidworks Model

### Links:

- Deflection tests
  - Hang weights off end of different infill percent links

# Summary, Conclusion, Recommendations

- Working on getting all the 3D parts printed for the left side
- U of I machine shop building fixed link and actuator mounts
- Vish working on completing code and making all actuators move with each other
- Sending to California when completed

# Acknowledgments

### Clients:

• Dr. Eric Wolbrecht (U of I ME Dept.)

## Faculty Advisor:

• Dr. Joel Perry (U of I ME Dept.)

#### Mentors:

- Vishwanath Ketkar
- Jacob Brower