

# Ι

## University of Idaho

College of Engineering

## INFRASONIC WILDFIRE DETECTOR

Technical Presentation 2021


#### PROJECT SPONSORED BY JOE STANLEY AND STANLEY SOLUTIONS



Special Thanks to: Dr. Herb Hess and Dr. Feng Li



#### **TEAM FIREWATCH**



- I Meridian Haas Mechanical Engineering
- **I** Cory Holt Electrical Engineering
- I Drew Malinowski Electrical Engineering
- **I** Carlos Santos Computer Engineering



## **OBJECTIVE**

- Current fire detection is very primitive and involves seeing or smelling smoke. It is also difficult to locate the source of the fire.
- We want to modernize this process by creating a set of devices that use infrasonic detection and signal processing to detect wildfires.
- Our aim is to set up a mesh network of smart nodes and dumb nodes that can detect infrasound waves (0 – 20 Hz) and communicate this information wirelessly.
- This technology has the potential to drastically improve our ability to mitigate wildfires by allowing us to detect the fire and know its location.

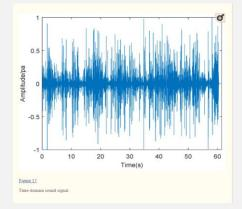
A robust network of affordable sensor devices has the potential to save lives and property by quickly identifying wildfires.

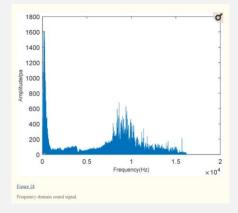




#### BACKGROUND





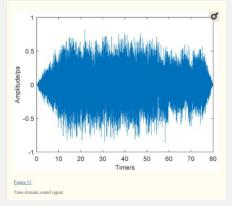


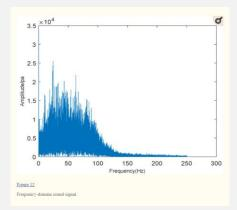
#### Surface Fires:

Surface fire.

#### https://www.ncbi.nlm.nih.gov/pmc/articles/PMC6929188/







#### Crown Fires:

https://www.ncbi.nlm.nih.gov/pmc/articles/PMC6929188/



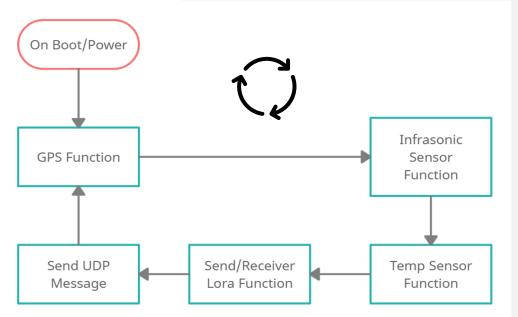
## **DEVELOPMENT BOARD**

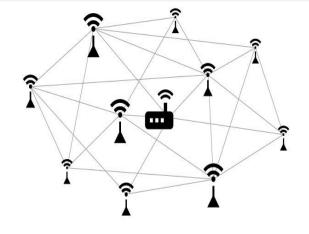


- **I** TTGO T-Beam (T22\_V1.1 20191212)
- ESP-32 Processor
- LORA-32 915 MHz Radio
- NEO-6M GPS
- AXP-192 Power Controller
- 18650 Battery Source
- **I** UART, SPI I2C, Communication



## **SOFTWARE DESIGN**

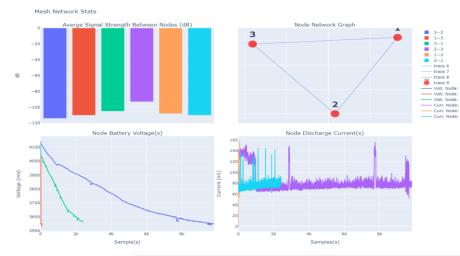




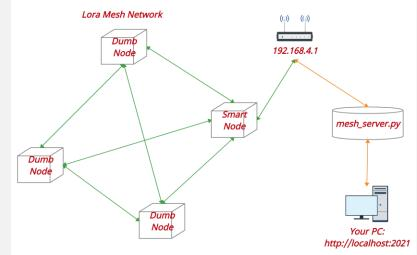
- A block diagram of the current software implementation for "smart nodes," as well as "dumb nodes" that don't send UDP messages.
- **I** Currently structured to be a forever loop.
- I PlatformIO for Visual Studio Code
- C/C++
- I Usage of Radiohead Mesh Networking Library
- I Node's relay JSON messages



## **MESH NETWORK VALIDATION**

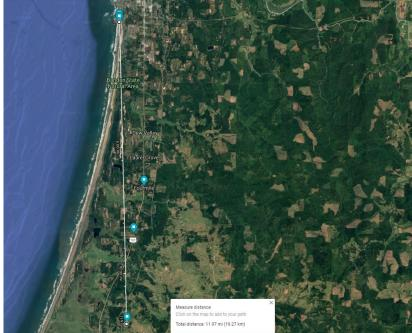


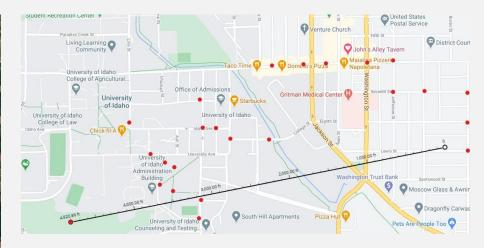
- Mesh Visualization tool created using python
- Listens for and parses UDP messages
- I Plots the extracted information
- I UDP messages contain JSON
- Example: 1:2:21 node: { "3": [ { "n": 1, "r": -134 }, { "n": 2, "r": -116 }, { "n": 255, "r": 0, "lat": 48.727131, "lon": -119.996716, "temp": 29.299999, "VBat": 4104.100098, "DisCurr": 68.5 } ]}





## LORA RADIO VALIDATION



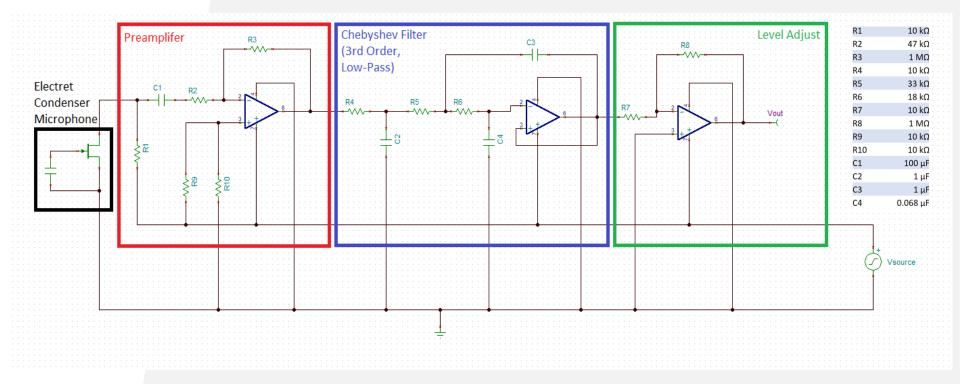


- **I** Range testing was done in a forested, mountainous area.
- Devices could reliably communicate over 12 miles Line-of-Sight
- Without Line-of-Sight, devices communicate reliably within <sup>1</sup>/<sub>2</sub> mile.





#### **ELECTRICAL DESIGN – INFRASONIC SENSOR**

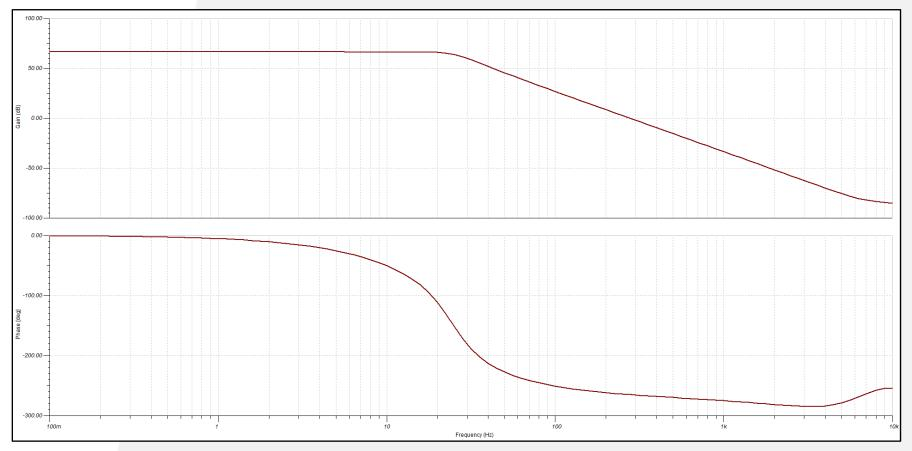




## I

## **ELECTRICAL DESIGN – INFRASONIC SENSOR**


#### Simulated AC transfer characteristic:





## **INFRASONIC SENSOR VALIDATION**

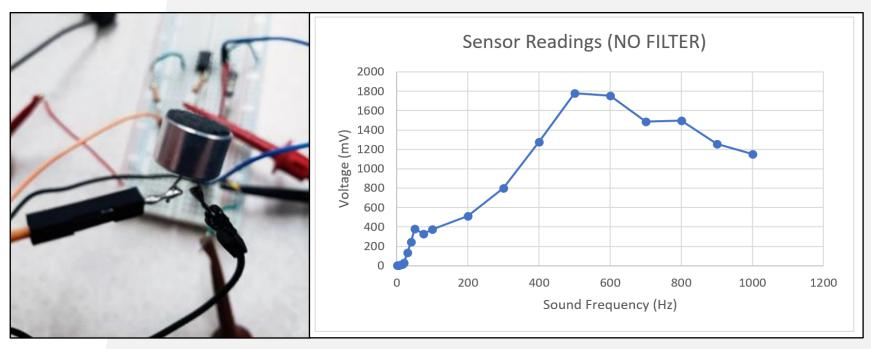
Testing Procedure:





## **INFRASONIC SENSOR VALIDATION**

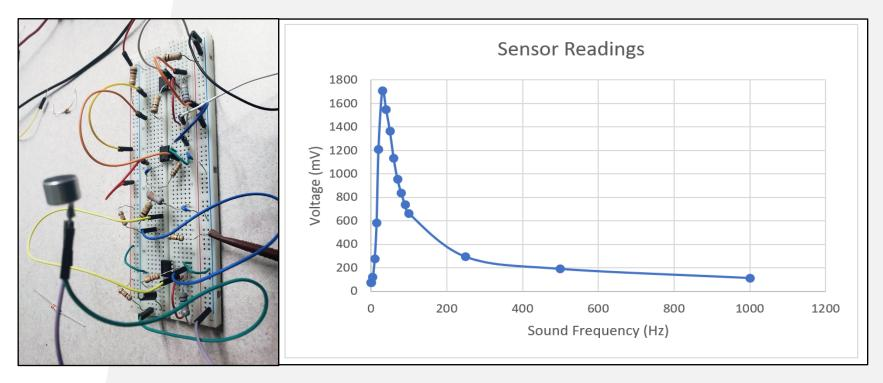
Test Results (Microphone and Preamplifier) :



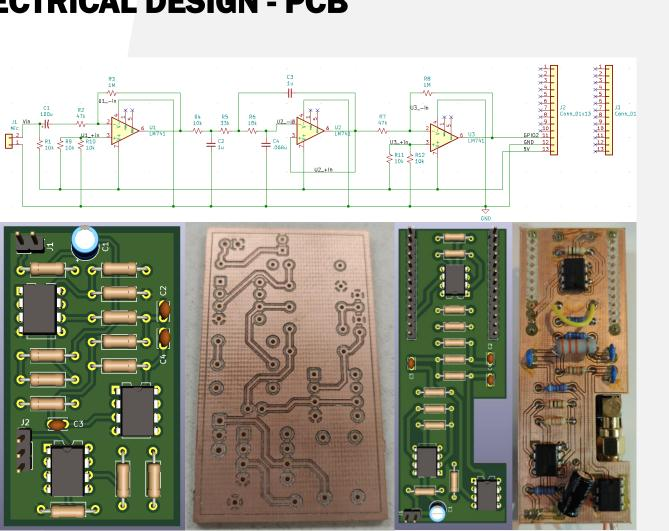


## **INFRASONIC SENSOR VALIDATION**

Test Results (Microphone, Preamplifier, Chebyshev Filter, and Level Adjust) :



#### **ELECTRICAL DESIGN - PCB**



V1

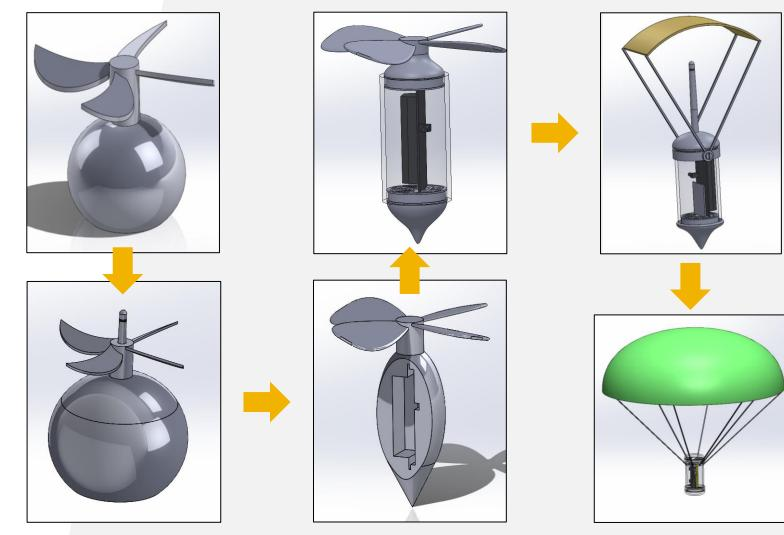
V2

Final

Ι



### **CONCEPT DEVELOPMENT**





#### **ENCLOSURE DESIGN**

#### TTGO T-BEAM

- Fits into the slots of the Shock Absorber.
- I Turned the antenna port 90 degrees to fit.

#### PVC HOUSING.

- Already widely manufactured and cheap material.
- Designed around the size of 2in SCH 40 pipe and end caps.



## SHOCK ABSORBER



- Inspired by a similar design by Naomi Wu.
- Has a honeycomb design for durability and dampening.
- 3D printed using flexible TPU filament.

#### **ATTACHMENTS**

Holes for Antenna and Microphone

- Supported by empty pin connections to development board.
- Fits in the space between the shock



### FINAL PROTOTYPE






## **ENCLOSURE VALIDATION**

#### **IRIC 3 STORY DROP TEST**



- After test dropping the parachute and enclosure from 2 stories, we were able to go inside the IRIC to drop 3 stories.
- We were able to get slow motion video to be able to see the velocity change as it dropped.
- The prototype reached a terminal velocity before it hit the ground.
- This proved it could be dropped from any height and survive.



#### SHOCK ABSORBER LOAD SIMULATION

- Simulated a load acting on the center of the Shock Absorber, where the chip will be sitting.
- Showed that we would get deflection and dampening effects.

## **BILL OF MATERIALS**



#### Infrasonic Wildfire Detector

 Part Count :
 14

 Total Cost :
 \$62.01



Part #	Part Name	Description	Qty	Units	Picture	Unit Cost		Cost		
	TTGO T-Beam	Development Board	1			S	27.03	S	27.03	
	LM741	Operational Amplifiers	3			Ş	0.83	\$	2.48	
	Misc. Electrical Components	Resistors + Capacitors	1			S	3.64	\$	3.64	
	Antenna Extension		1			S	5.00	S	5.00	
	18650 Battery	Rechargable Li-Ion Battery	1			\$	2.37	\$	2.37	
	Microphone	Electret Condenser Mic	1			S	0.99	\$	0.99	
	PCB	Printed Circuit Board for Amp + Filter	1			\$	11.22	S	11.22	
	Plastic Filament	TPU Filament	1			\$	0.48	\$	0.48	
	PVC End Caps		2			\$	2.49	\$	4.98	
	PVC Tubing		1			\$	0.62	\$	0.62	
	Fabric + String	Parachute Materials	1			\$	3.20	\$	3.20	
	Total		14					s	62.01	

#### CONCLUSION

#### ACCOMPLISHMENTS

- Simple Mesh network communication
- Network Monitoring and visualization tools
- Prototype of an infrasonic sensor
- Sensor PCB design
- Robust enclosure with shock absorption

#### Improve network speed

FUTURE GOALS

- Develop power management
- Switch to an RTOS for task management
- Digital Signal Processing for fire detection
- Weatherproofing

#### **QUESTIONS?**