## **COFFEE MATES**

### ROASTER FILTRATION SYSTEM



**Team Members:** Adam Niemet, William Overstreet, Patrick Paulus, and Samantha Peters

Advisors: Dr. Steven Beyerlein, Melissa Bogert

**DESIGN REVIEW SLIDES** 

### PROBLEM STATEMENT


Coffee roasting releases smoke, particulate and unfriendly odors. Current air treatment systems that mitigate these emissions are typically expensive and excessive for small-scale roasters. Diedrich Roasters, our client, desires an affordable alternative for these smaller operations to allow small-scale roasters to be good neighbors.



## DESIGN SPECIFICATIONS

Specifications	Constraints	Deliverables			
Standalone system	Dimensions: 4x4x6 ft	Innovative design			
95%smoke reduction	Backpressure:1525 inH20	Marketable product			
Odor removal	Material Cost: < \$3300	3D model and drawing package			
40-hr minor/6-year major maintenance interval minimum	Weight: < 1000 lbs	Operable proof-of- concept			
Indefinite operational lifespan	Sustained operation at 450 °F intake temperature	Measurement equipment to quantify smoke attenuation			







## WET SCRUBBER

- Very effective at removing substantial amounts of particulates in an exhaust stream.
- Cools exhaust gases allowing for efficient implementation of electrostatic post-treatment.
- Smoke abatement specific nozzles.
- Filtration of large particles through







Creation of a system that allows for simulation of smoke conditions present in various roasters

## SMOKE GENERATOR









## **SENSOR**

#### **Smoke Meter**

Measures light using a lux sensor – will determine how much light is present

### **COMPLICATIONS**

#### Wastewater removal

- Filter generates liquid waste that must be accounted for
- Solution: additional line to septic or to waste storage container

### **Packaging**

 Filtration package must be clean for display purposes on "show" roasters

### PROJECT SCHEDULE

- Procedural testing completion March 31
- Finalized prototype design April 15
- Design EXPO April 28







# SMOKE GENERATION



# Coffee Mates Roaster Filtration System

Team Members: Adam Niemet, William Overstreet, Patrick Paulus, and Samantha Peters

Advisor: Dr. Steven Beyerlein Mentor: Melissa Bogert





# Problem Statement

### Coffee Roasting

- Smoke emissions
- Unfriendly odors

#### Goal

- 'good neighbor'
- Reduce noticeable emissions by 95%



# Design Specifications

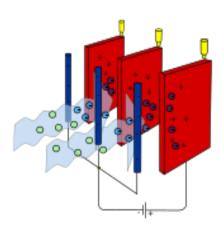
Specifications	Constraints	Deliverables			
Standalone system	Dimensions: 4x4x6 ft	Innovative design			
95%smoke reduction	Backpressure:1525 inH20	Portfolio and report			
Odor removal	Material Cost: < \$3300	3D model and drawing package			
40-hr minor/6-year major maintenance interval minimum	Weight: < 1000 lbs	Operable proof-of-concept			
Indefinite operational lifespan	Sustained operation at 450 °F intake temperature	Measurement equipment to quantify smoke attenuation			

## Alternative Concepts

Thermal Oxidizer



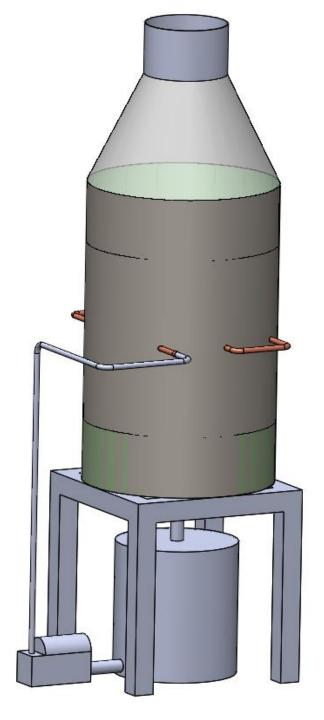
ElectrostaticPrecipitator



• Electrostatic Filter









## Wet Scrubber

- 9 high-pressure water injectors
- Recirculation pump with water filtration







## SYSTEM DESIGN

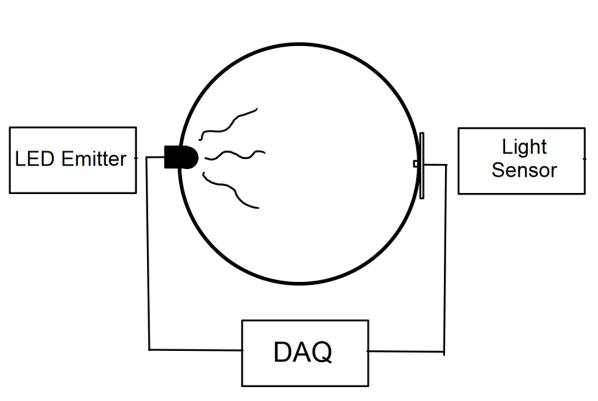




# COMPONENTS



# TESTING









Before Test

After 5 Minutes

# TEST RESULTS



## Recommended Future Work

- Larger-diameter nozzles
- Specified pump
- Unified scrubber casing
  - Proper hosing and connector selection
  - Corrosion-resistant materials
- Testing with coffee roaster
- Improved testing procedures and equipment



# Questions?



		N.	ш	٨
v	г	I۷	п	н

DFMEA									
System	Coffee Roaster Filtration System			Prepared by: Patrick Paulus, Samantha Peters					
Design Team	Diedrich Roaste	Diedrich Roasters		DFMEA Date				2/13/2018	
Team Members	Adam Niemet,	William Overstreet, Patrick I	Pauli	us, Samantha Peters		Revision Date:			4/16/2018
Item/Function	Potential Failure Mode	Potential Effect(s) of Failure	SEV	Potential Failure causes/mechanisms	၁၁၀	Current Design/Process Controls	DET	RPN	Recommended Action(s)
Nozzle: Particulate trapping, temperature reduction	Uneven spray	Reduced smoke abatement	2	Contaminants in recirculation loop	3	Use chemical cleaner on nozzles	3	18	Higher pressure, add cleaner to water
Scrubber casing	Seal leak	Excess smoke release	1	Use, high temperature/pressure	2	Add more sealant	1	2	Implement unified housing
	No airflow	Damage to internal components	3	Excess backpressure, objects in exhaust path	1	Visual inspection prior to test	1	3	n/a
Exhaust fan: Push air from roaster to scrubber	Fan overheat	Damage to internal components	4	Excess roasting temperature/time, current overdraw	1	Limite constant operation time, regulate temperature	3	12	Implement temperature measurements
Opacity meter: Measure smoke levels	Sensor power loss	Poor smoke measurements	2	Sensor overheating, improper wiring	2	Regulate temperature	2	8	Improve sensor robustness
Sponge filter: Absorb large partculate	Inadequate porousity	Scrubber water pooling, insufficient water to pump	2	Filter overuse	1	Use new filter	3	6	Check filter once per week
Recirculation loop	Insufficient water to pump	Cavitation/damage to pump	4	Water leaks, evaporation, insufficient water in reservoir	1	Fill reservoir before tests	5	20	Implement water replacement/check schedule
	Water leakage	Eventual loss of water; system pressure loss	2	Improperly connected fittings	3	Check fittings regularly	1	6	Use proper hose and fittings
Recirculation pump	Insufficient water pressure	Reduced smoke abatement	5	Insufficient power to pump/pump size	1	High-powered pump	2	10	Model pump for specifications
	Excessive water pressure	Damage to recirculation loop	4	Overpowered pump, regulator failure	1	None	2	8	Model pump for specifications
Smoke generator: Simulate roaster output	No smoke in flow	Poor smoke measurements	1	Flameout in smoke generator	3	Visual inspection during test	1	3	Use a real coffee roaster
	Flames in generator	Damage to internal components	4	Excess heat to pellets	3	Reduce heat/oxygen	1	12	Use a real coffee roaster