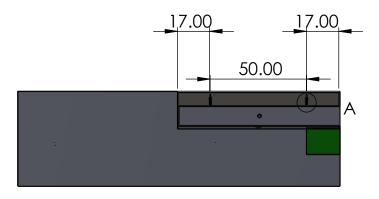


ITEM NO.	PART NUMBER	DESCRIPTION	QTY.	page #
1	I-beam	part of the structure	1	5 - 6
2	measurment plate		1	7
3	new throat	the new dimention fot the throat	1	8 - 9
4	triangle attached to the beam	for support	4	10
5	trinagle attached to the plate		2	11
6	45 degree arm for loadcell		1	12
7	load cell		1	X
8	stud driver	control the movment for the maintenance	1	13
9	hinge pin		2	14
10	cover plate	side wall cover plate	2	15

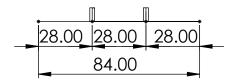
PROPRIETARY AND CONFIDENTIAL THE INFORMATION CONTAINED IN THIS DRAWING IS THE SOLE PROPERTY OF UNIVERSITY OF IDAHO, ME DEPARTMENT, ANY REPRODUCTION IN PART OR AS A WHOLE WITHOUT THE WRITTEN PERMISSION OF UNIVERSITY OF IDAHO, ME DEPARTMENT IS PROHIBITED.			DIMENSIONS ARE IN INCHES THIRD ANGLE PROJECTION		PROJECT NAME	
DEFAULT TOLERANCES: DESCRIPTION:					UNIVERSITY	
LINEAR: ANGULAR: CHECKED BY: XXXXX		CHECKED BY: XXXXX	XXXXX	DATE: XX/XX/XX	ME DEPA	ARTMENT
X.±.25 X.X±.1 X.XX±.01	X.± 2 X.X± 1 X.XX± 0 30'	DRAWN BY:		date: 9/13/2018	PART #:	QTY:
X.XXX ±.002		FILE NAME: model.	SLDPRT		scale: 1:50	SHEET: 3 OF 15

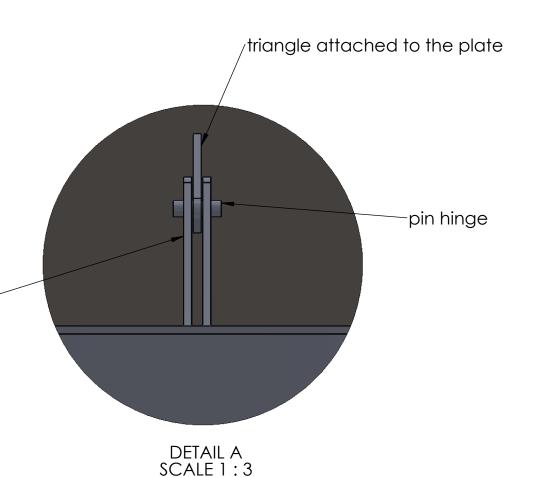
Location of the supports



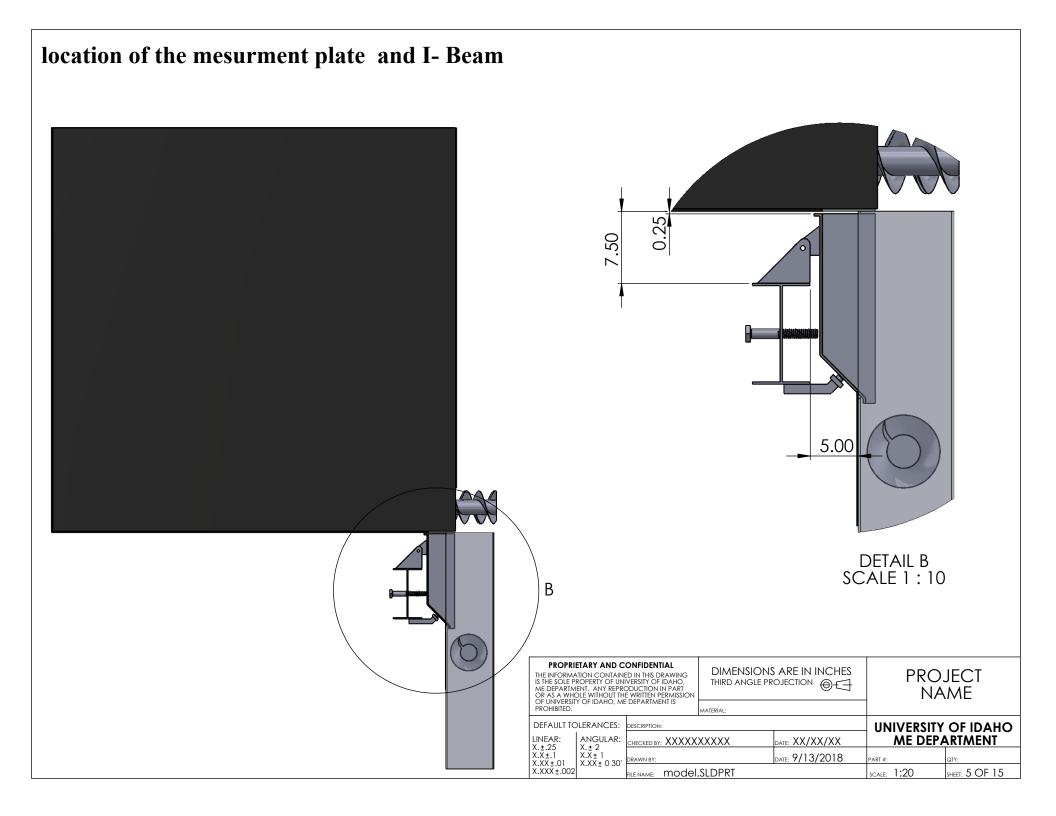
x2 triangle attached to the beam-

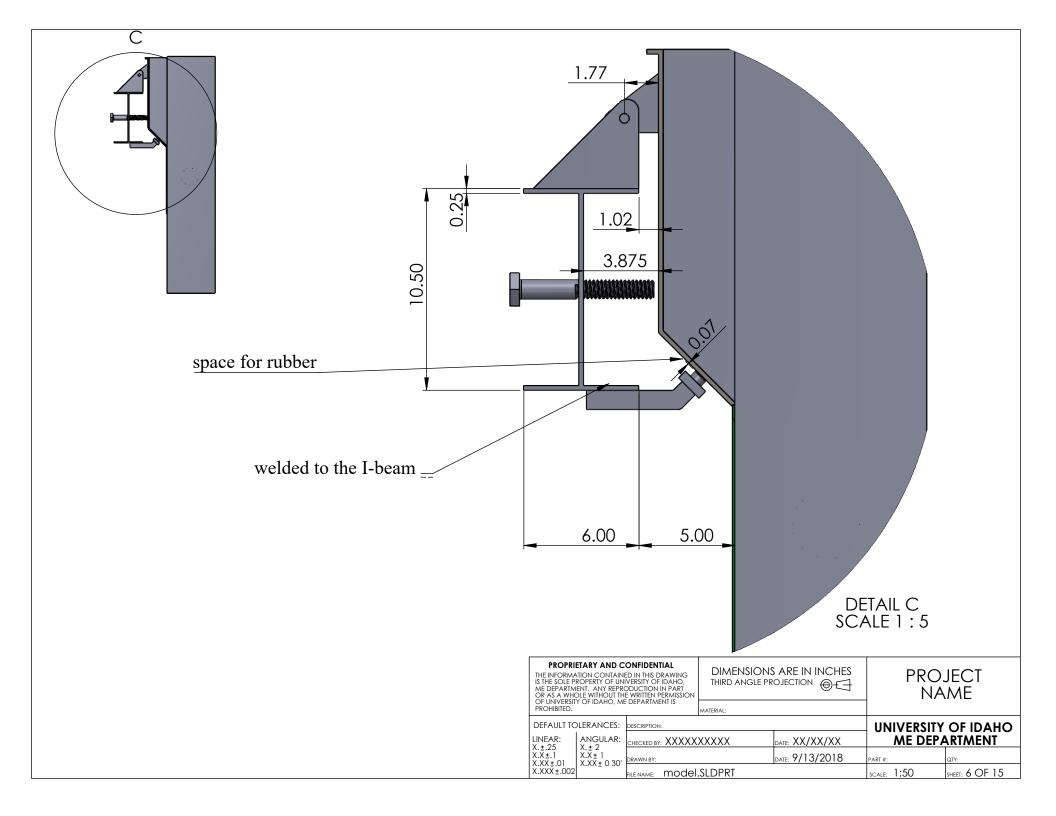
Distance showing above was choosen based on Shigley book page87 5th edition. The supports act better than having the distance between the suppoerts smiliar to the distance from the edge to the support.

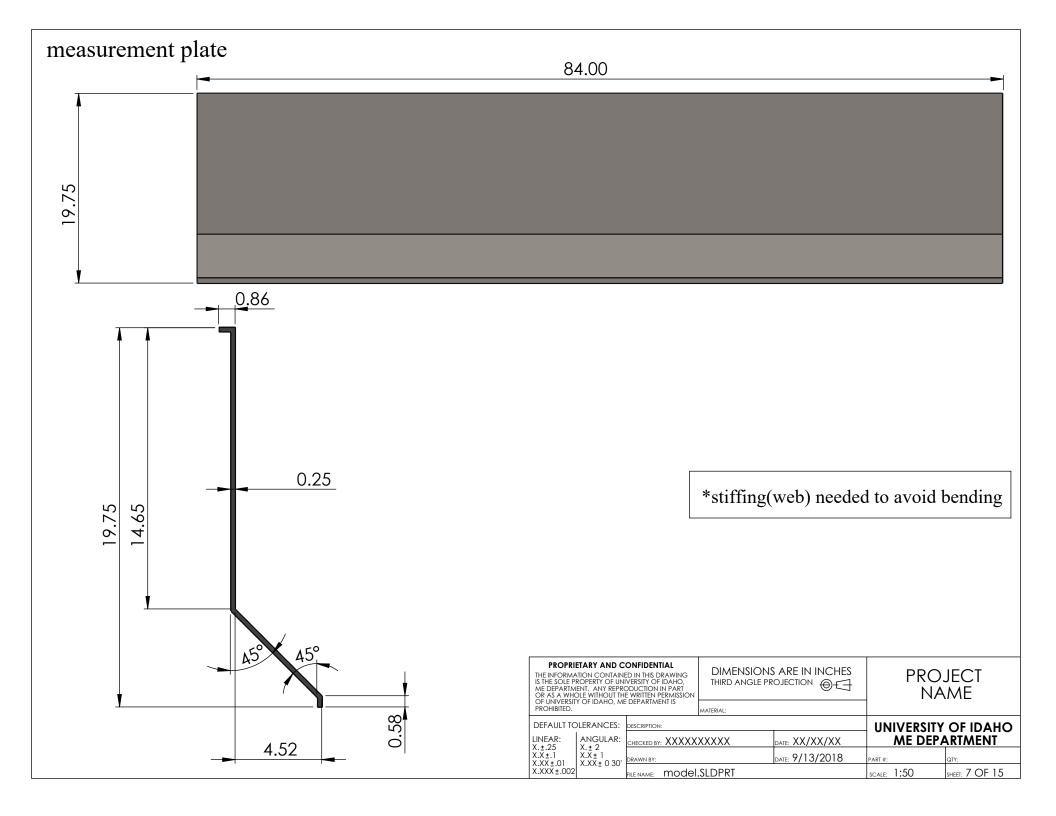


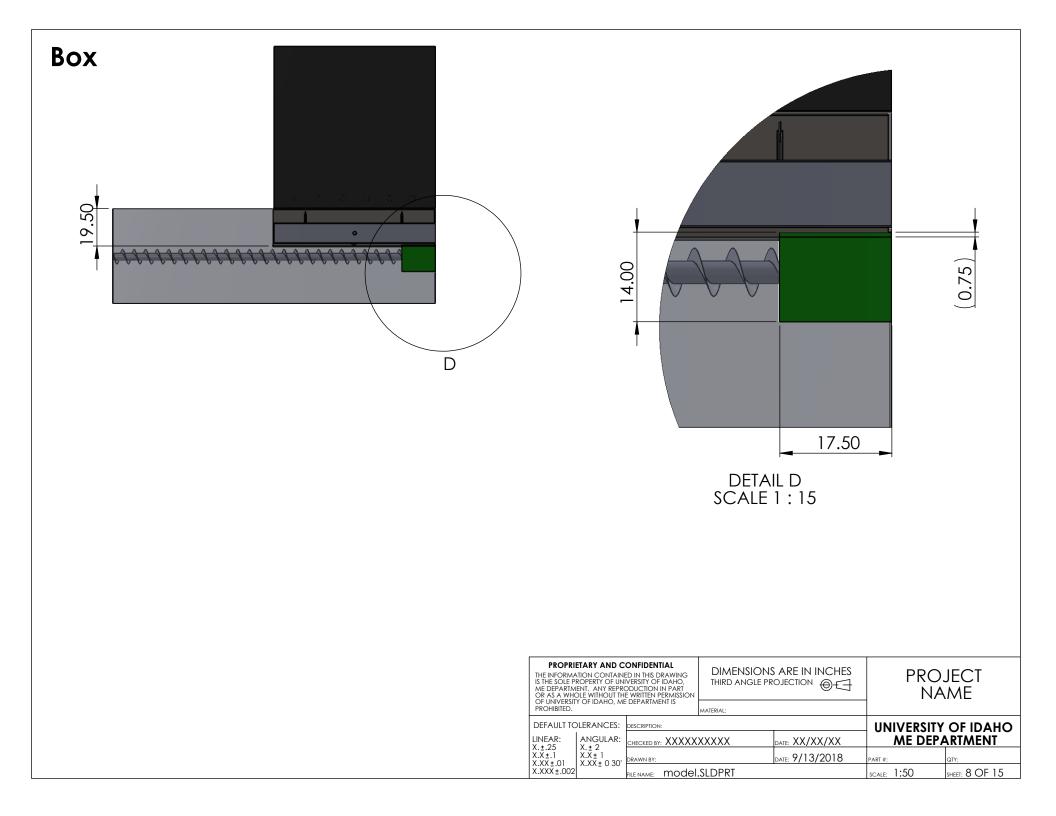


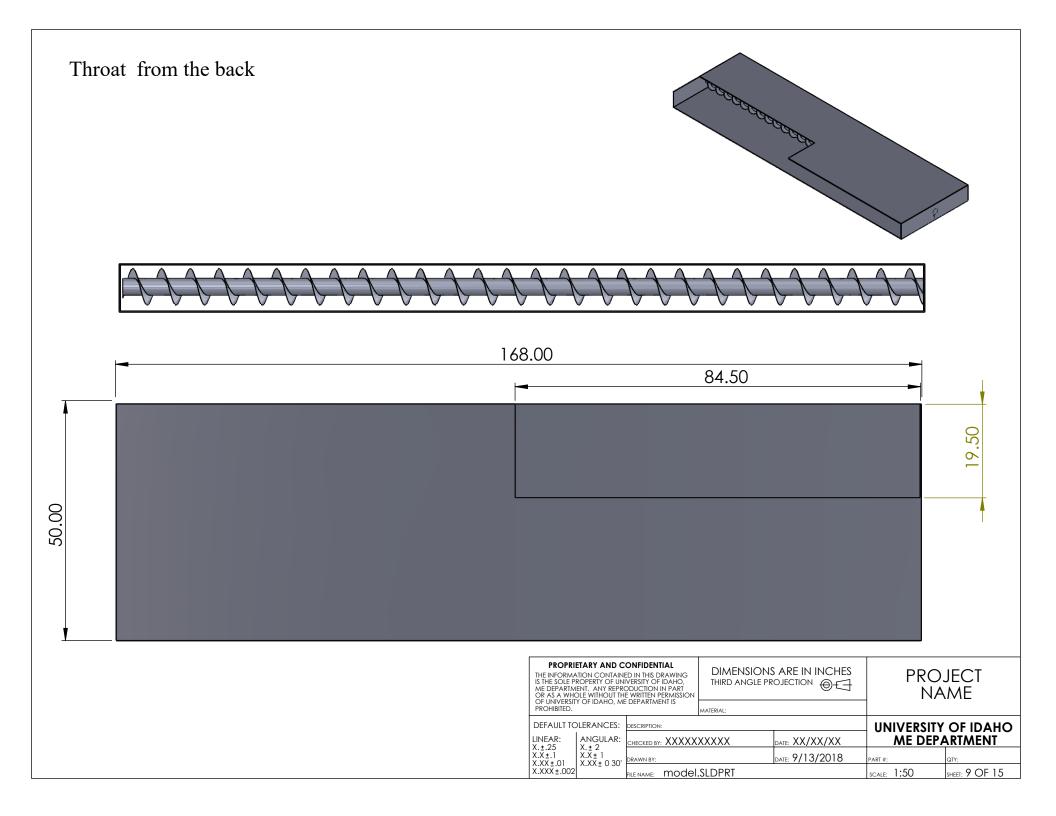
PROPRIETARY AND CONFIDENTIAL THE INFORMATION CONTAINED IN THIS DRAWING IS THE SOLE PROPERTY OF UNIVERSITY OF IDAHO, ME DEPARTMENT. ANY REPRODUCTION IN PART OR AS A WHOLE WITHOUT THE WRITTEN PERMISSION OF UNIVERSITY OF IDAHO, ME DEPARTMENT IS PROHIBITED.			DIMENSIONS ARE IN INCHES THIRD ANGLE PROJECTION (PROJECT NAME	
DEFAULT TOLERANCES: DESCRIPTION: LINEAR: ANGULAR: OUTCOME BY YYYYY				UNIVERSITY ME DEPA		
X.±.25 X.± 2 X.X±.1 X.X± 1 X.XX±.01 X.XX± 0 30' DRAWN BY:		CHECKED BY: XXXXX		DATE: XX/XX/XX	ME DEFA	AKIMENI
		DRAWN BY:		DATE: 9/13/2018	PART #:	QTY:
		FILE NAME: MODEL.SLDPRT			scale: 1:50	SHEET: 4 OF 15



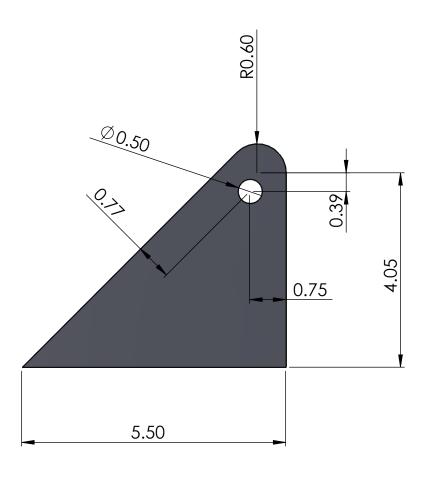


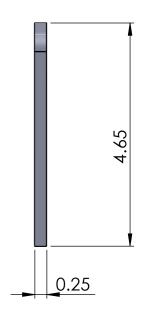






triangles attached to the beam





PROPRIETARY AND CONFIDENTIAL THE INFORMATION CONTAINED IN THIS DRAWING IS THE SOLE PROPERTY OF UNIVERSITY OF IDAHO, ME DEPARTMENT, ANY REPRODUCTION IN PART OR AS A WHOLE WITHOUT THE WRITTEN PERMISSION OF UNIVERSITY OF IDAHO, ME DEPARTMENT IS PROHIBITED.		DIMENSIONS ARE IN INCHES THIRD ANGLE PROJECTION MATERIAL:		PROJECT NAME		
DEFAULT TOLERANCES: DESCRIPTION:				UNIVERSITY	OF IDAHO	
		XXXXX	DATE: XX/XX/XX	ME DEP	ARTMENT	
			DATE: 9/13/2018	PART #:	QTY:	
			.SLDPRT		SCALE: 1:2	SHEET: 10 OF 15

PROPRIETARY AND CONFIDENTIAL

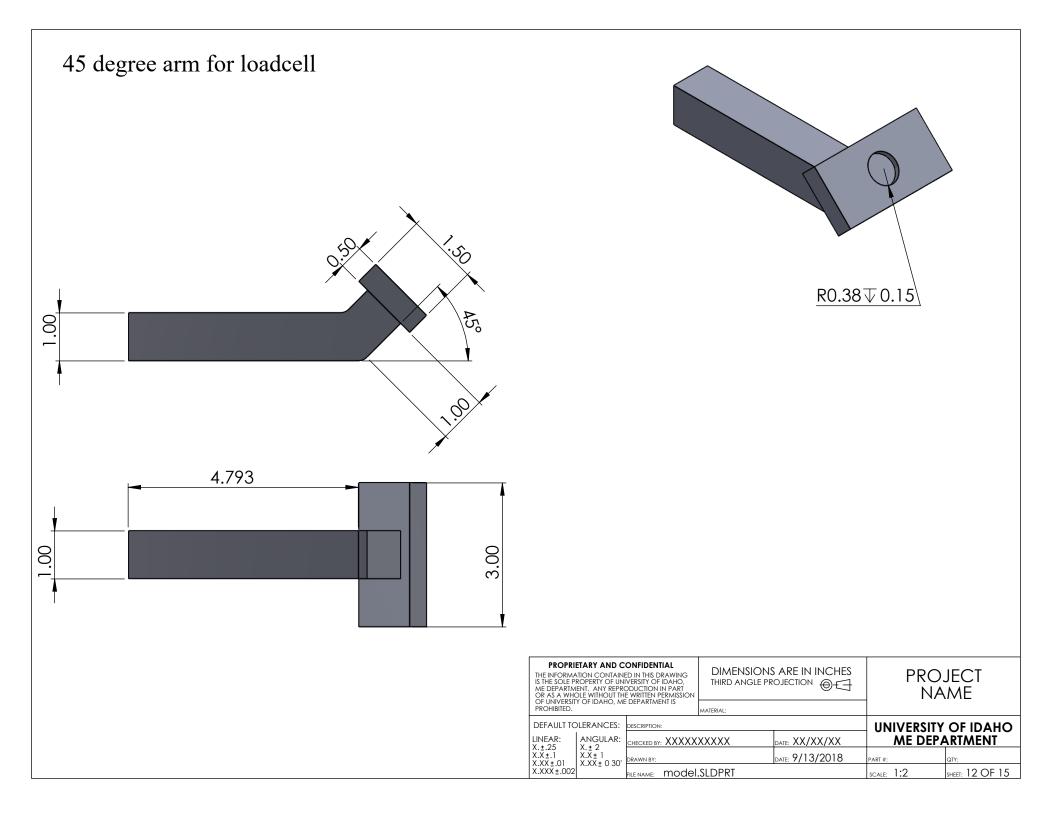
triangles attached to the plate 3.09 0.75 0.25 2.24 PROPRIETARY AND CONFIDENTIAL DIMENSIONS ARE IN INCHES PROJECT NAME THE INFORMATION CONTAINED IN THIS DRAWING IS THE SOLE PROPERTY OF UNIVERSITY OF IDAHO, ME DEPARTMENT. ANY REPRODUCTION IN PART OR AS A WHOLE WITHOUT THE WRITTEN PERMISSION OF UNIVERSITY OF IDAHO, ME DEPARTMENT IS PROHIBITED. THIRD ANGLE PROJECTION DEFAULT TOLERANCES: UNIVERSITY OF IDAHO ME DEPARTMENT LINEAR: X.±.25 X.X±.1 X.XX±.01 X.XXX±.002

ANGULAR: X.± 2 X.X± 1 X.XX± 0 30' CHECKED BY: XXXXXXXXXX DATE: XX/XX/XX DATE: 9/13/2018 DRAWN BY: PART #:

ILE NAME: model.SLDPRT

SCALE: 1:1

SHEET: 11 OF 15



Stud bolt and a nut part number: 92865A859 6.50 ∅0.75 \emptyset 1.13 part number: 95462A538 Ø 0.75 Use McMaster for the nearest dimention to givrn dimension PROPRIETARY AND CONFIDENTIAL **DIMENSIONS ARE IN INCHES** THE INFORMATION CONTAINED IN THIS DRAWING IS THE SOLE PROPERTY OF UNIVERSITY OF IDAHO, ME DEPARTMENT. ANY REPRODUCTION IN PART OR AS A WHOLE WITHOUT THE WRITTEN PERMISSION OF UNIVERSITY OF IDAHO, ME DEPARTMENT IS PROHIBITED. **PROJECT** THIRD ANGLE PROJECTION NAME **DEFAULT TOLERANCES: UNIVERSITY OF IDAHO** ME DEPARTMENT LINEAR: ANGULAR: HECKED BY: XXXXXXXXXX DATE: XX/XX/XX X.± 2 X.X± 1 X.XX± 0 30' X.±.25 X.X±.1 DATE: 9/13/2018 PART #: DRAWN BY X.XX±.01

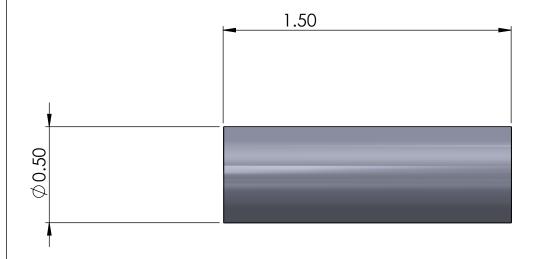
X.XXX ± .002

LE NAME: MODEL.SLDPRT

CALE: 1:2

SHEET: 13 OF 15

pin connect the two tringles support





Pin size

Rules Sheet

Rules

$$\tau = \frac{\frac{F}{4}}{2 \cdot \pi \cdot r^2}$$

$$D = r \cdot 2$$

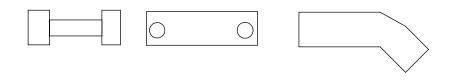
PROPRIETARY AND CONFIDENTIAL

Variables Sheet

Input	Name	Output	Unit
50000	т		
135	F		
	r	0.010365	
	D	0.020730	

ideas of making it fix.

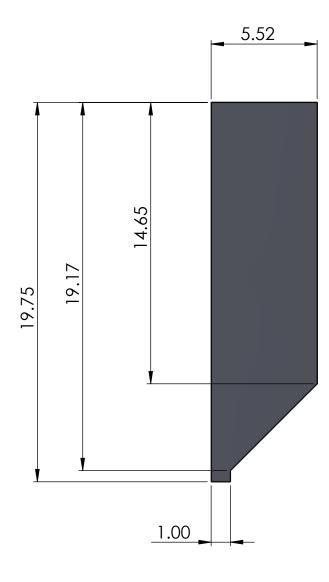
- 1- adding nuts to the edges.2- create holes in the ends and stick rod into it3-make the pin curved from one end



according to the calculation above the diamter can be any dimention bigger or equal to 0.25in.
we choose 0.5 in diameter.

THE INFORMATION CONTAIN IS THE SOLE PROPERTY OF UN ME DEPARTMENT. ANY REPROR AS A WHOLE WITHOUT THE OF UNIVERSITY OF IDAHO, MPROHIBITED.	IVERSITY OF IDAHO, CODUCTION IN PART HE WRITTEN PERMISSION	DIMENSIONS ARE IN INCHES THIRD ANGLE PROJECTION MATERIAL:		PROJECT NAME	
DEFAULT TOLERANCES:	DESCRIPTION:			UNIVERSITY	OF IDAHO
LINEAR: ANGULAR: CHECKED BY: XXXXX		XXXXX	DATE: XX/XX/XX		ARTMENT
X.X±.1 X.XX±.01 X.XX±.030	DRAWN BY:		DATE: 9/13/2018	PART #:	QTY:
X.XXX+.002		SLUBBL		2.1	14 OE 15

Covering Plate





	THE INFORMATION CONTAINED IN THIS DRAWING IS THE SOLE PROPERTY OF UNIVERSITY OF IDAHO, ME DEPARTMENT. ANY REPRODUCTION IN PART OR AS A WHOLE WITHOUT THE WRITTEN PERMISSION OF UNIVERSITY OF IDAHO, ME DEPARTMENT IS PROHIBITED.		THIRD ANGLE PROJECTION MATERIAL:		NAME		
DEFAULT TOLERANCES: DESCRIPTION:			DESCRIPTION:				OF IDAHO
	LINEAR: ANGULAR: CHECKED BY: XXXXX		XXXXX	DATE: XX/XX/XX		ARTMENT	
	X.±.25 X.X±.1 X.XX±.01 X.XX±.01 X.XX±.030' DRAWN BY:				DATE: 9/13/2018	PART #:	QTY:
	X.XXX ±.002		ELENAME: Model	SLDPRT	•	SCALE: 1.5	SUCCET: 15 OF 15